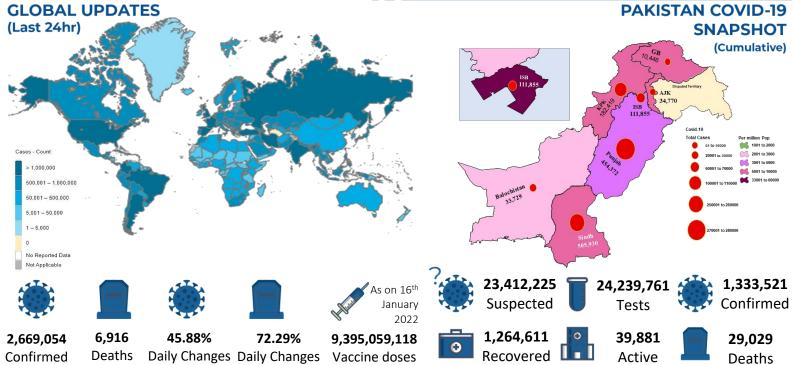
Tuesday, 18th January 2022 (1 Year & 327 Days)



Pakistan

PAKISTAN COVID-19 SITUATION REPORT





(LAST 24hr)



Suspected



53,253 **Tests**



5,034 **Confirmed**



1,125 Recovered



827 **Critical**



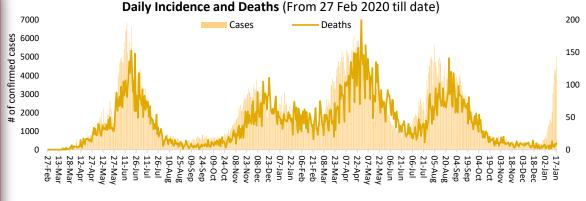
10 **Deaths**

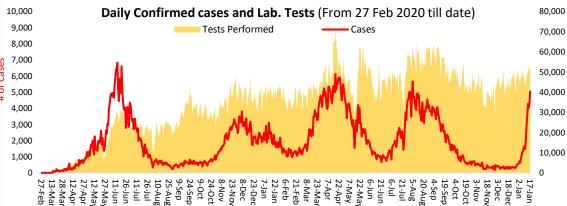
PAKISTAN VACCINE STATS

First Dose 101,457,925 Last 24 hrs: 332,969

> Fully Vaccinated 77,485,124 Last 24 hrs: 442,884

Total Doses
Administrated
168,365,369
Last 24 hrs:
784,082



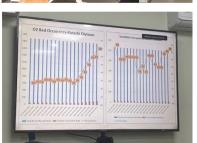


Meetings & Coordination









On 18th January 2022, WHO Country Office Pakistan held a virtual meeting with WHO Sub-Office Sindh. The purpose of the meeting was to discuss the current upsurge of COVID-19 cases, particularly in Karachi. The WHE Team lead in Pakistan Dr Michael Lukwiya chaired the meeting.

WHO Sub-office Sindh team led by Head of Office Dr Sara Salman briefed on the current situation of COVID-19 in Karachi and the government response. It was noted that the daily incidence and bed occupancy is showing upward trend from the beginning of January 2022.

In his remarks, Dr Michael emphasized on continued WHO support particularly in Surveillance, Laboratory, Infection Prevention and Control (IPC), Community mobilization and sensitization, vaccination, and reinforcement of public health measures to control further spread of the infection. He called upon the sub-offices to support the province in updating response plan.

Positivity Rate by Major Cities/Districts

Districts	Daily Trend	Test Conducted (Last 24hrs)	Positive Cases (Last 24hrs)	Positivity Rate (%)	
Abbottabad	while works were	265	0	0.0%	
Swat	- April - Apri	106	0	0.0%	
Peshawar	Market of the formand	732	53	7.2%	
Faisalabad		1073	12	1.1%	
Gujranawala		67	10	14.9%	
Gujrat		506	6	1.2%	
Lahore		5898	759	12.9%	
Multan	_the	930	24	2.6%	
Rawalpindi		1408	107	7.6%	
Islamabad	- Market Market	5405	479	8.9%	
Karachi		7099	2754	38.8%	
Hyderabad	all the gold from the form of the same	1330	186	14.0%	
Mirpur	the office the second of the s	103	8	7.8%	
Muzaffarabad	shely the war and proposed by the war and a second	14	1	7.1%	

Summary Table by Province

Summary Table (Major Cities /Districts)

		Home or			
Districts	Stable	On low flow oxygen	On High flow oxygen	On Vent	elsewhere Isolation
Mirpur	00	05	01	00	29
Muzaffarabad	00	00	00	00	08
Quetta	00	00	02	00	49
Gilgit	00	00	00	00	09
Islamabad	02	47	27	14	2,690
Abbottabad	00	02	10	0	36
Peshawar	00	27	37	11	435
Swat	00	00	02	00	15
Bahawalpur	01	03	00	00	82
Faisalabad	00	05	22	01	204
Gujranwala	01	01	00	00	95
Lahore	16	10	82	44	580
Multan	07	00	00	01	98
Rawalpindi	01	07	24	01	142
Hyderabad	02	03	03	00	933
Karachi	32	122	100	20	19,199

Provinces	Lab Status				Hospitalized				no on	pə	Deaths
	Tested		Positive			Оху	Oxygen		Home	otal over	De
	Last 24hrs	Total (PCR+RA)	Last 24hrs	Total	Stable	On low flow	On High flow	On Vent.	Hor	Total Recovered	Total
AJK	403	338,470	12	34,770	00	05	01	00	65	33,950	749
Balochistan	1,008	502,540	24	33,729	01	00	02	00	75	33,284	367
GB	306	226,175	1	10,446	00	00	00	00	16	10,243	187
Islamabad	5,405	2,475,989	479	111,855	02	47	27	14	2,690	108,106	969
KP	7,821	4,005,809	108	182,419	00	59	79	12	849	175,457	5,963
Punjab	19,709	9,240,993	980	454,372	32	82	189	50	9,884	431,044	13,091
Sindh	18,601	7,449,785	3,430	505,930	60	125	115	20	25,380	472,527	7,703

Contact Details Dr Palitha Mahipala WHO Representative WHO Country Office Islamabad – Pakistan Tel: +92 51 9255183 Email: mahipalap@who.int