

# **WHO PAKISTAN**

# PAKISTAN SNAPSHOT (LAST 24hr)



(Last 24hr)

50,001 - 500,000

5,001 - 50,000

1,413,309

Confirmed

49,507 Suspected

**GLOBAL UPDATES** 

3,805

Deaths



34.698 **Tests** 



Confirmed



1,003 Recovered



567 **Critical** 



04 **Deaths** 

### **COVID-19 PREVENTIVE MEASURES**



PROPERLY



**WITH SOAP & WATER** 





# **PAKISTAN COVID-19 SNAPSHOT** (Cumulative)



26,079,966 Suspected





1,520,120 Confirmed



As on

12th March 2022

10,712,423,741

1,472,291 Recovered

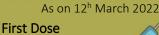


17,512 Active



30,317 Deaths

## PAKISTAN VACCINE STATS





128,074,138 Last 24 hrs: 131,491



**Booster Dose** 4,869,245 Last 24 hrs: 57,760



**Fully Vaccinated** 101,881,176 Last 24 hrs: 501,747 **Total Doses** Administrated 219,368,557

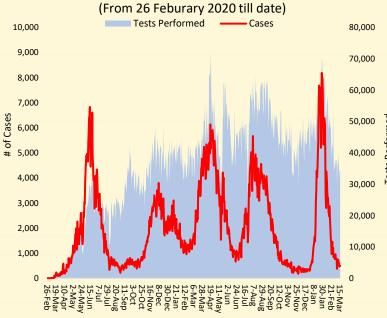
> Last 24 hrs: 678,788



### Daily Confirmed cases and Lab. Tests

6.09%

-5.63%

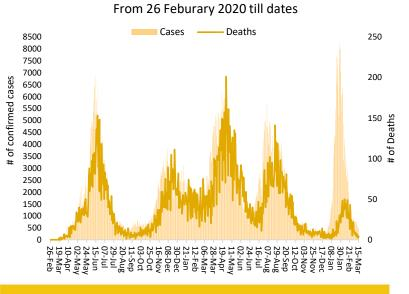


# Positivity Rate by Major Cities/Districts

Districts	Daily Trend	Test Conducted (Last 24hrs)	Positive Cases (Last 24hrs)	Positivity Rate (%)	
Abbottabad	all the same of th	542	0	0.0%	
Swat	mush Market and the same and th	936	3	0.3%	
Peshawar	A Marie Marie	1266	32	2.5%	
Faisalabad	MMhamahana	645	6	0.9%	
Gujranawala		851	0	0.0%	
Gujrat		78	1	1.3%	
Lahore	M	5062	68	1.3%	
Multan	-A	975	4	0.4%	
Rawalpindi		1627	7	0.4%	
Islamabad	- Harrison A	1478	19	1.3%	
Karachi	- American Marie	1545	90	5.8%	
Hyderabad	Mary hope with the work with the way with the way of the work of t	828	30	3.6%	
Mirpur	Hall Harry marky market was the	36	1	2.8%	
Muzaffarabad	soften work of the state of the	75	3	4.0%	



#### **Daily Incidence and Deaths**



#### **Summary Table by Province**

On 12<sup>th</sup> March 2022, The WHO Country Representative Pakistan Dr Palitha Mahipala visited the District Korangi, Karachi and met with Deputy Commissioner Mr Saleemullah Odho and District Health Officer Korangi, Dr Abdul Hayee at DC Office Karachi.

The purpose of the meeting was to discuss the COVID-19 situation in the district, the progress made in vaccination and the "Wear a Mask Campaign, Protect Pakistan".

On the occasion, The WR Pakistan appreciated the efforts and commitment of the district administration in the fight against COVID-19. The Deputy Commissioner Korgangi appreciated the support of WHO Pakistan in responding to COVID-19 in Pakistan and particularly in Korangi District.

#### **Summary Table (Major Cities / Districts)**

		Home or				
Districts	Stable	On low flow oxygen	On High flow oxygen	On Vent	elsewhere Isolation	
Mirpur	00	00	00	00	11	
Muzaffarabad	00	01	02	00	12	
Quetta	00	00	01	00	26	
Gilgit	00	04	00	00	43	
Islamabad	00	13	38	03	240	
Abbottabad	00	03	08	00	61	
Peshawar	00	22	26	08	742	
Swat	00	01	01	00	20	
Bahawalpur	00	09	00	02	17	
Faisalabad	00	07	22	04	12	
Gujranwala	00	01	01	00	08	
Lahore	02	04	54	50	417	
Multan	20	00	00	03	25	
Rawalpindi	01	07	02	00	31	
Hyderabad	00	00	00	00	2,217	
Karachi	01	32	28	04	6,061	

Provinces	Lab Status			Hospitalized				u u	ed	Deaths	
	Tested Po		Pos	sitive		Oxygen			atio	Total	De
	Last 24hrs	Total (PCR+RA)	Last 24hrs	Total	Stable	On low flow	On High flow	On Vent.	Home Isolation	Tot	Total
AJK	499	402,713	09	43,190	00	01	02	00	64	42,333	790
Balochistan	204	532,247	05	35,447	00	00	01	00	41	35,027	378
GB	356	247,011	07	11,648	00	04	00	00	91	11,362	191
Islamabad	1,478	2,752,562	19	134,878	00	13	38	03	240	133,563	1,021
KP	7,647	4,516,453	89	218,357	00	64	80	08	1,507	210,392	6,306
Punjab	16,887	10,387,002	106	504,045	32	75	139	62	2,781	487,416	13,540
Sindh	7,627	8,160,127	258	572,555	05	32	41	04	12,184	552,198	8,091

# Contact Details Dr Palitha Mahipala

WHO Representative WHO Country Office Islamabad – Pakistan Tel: +92 51 9255183 Email: mahipalap@who.int

# Dr Michael Lukwiya

Incident Manager WHO Country Office Islamabad - Pakistan Tel: +92 51 9255184 Email: lukwiyam@who.int