

WHO PAKISTAN COVID-19 SITUATION REPORT

PAKISTAN SNAPSHOT (LAST 24hr)



Suspected

GLOBAL UPDATES

3,905

Deaths

1,138,093

Confirmed

As on 8TH April 2022



Tests



Confirmed



Recovered



Critical



00 **Deaths**

COVID-19 PREVENTIVE MEASURES



FACE MASK PROPERLY



WASH YOUR HANDS
WITH SOAP & WATER



GET VACCINATED

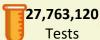


PRACTICE PHYSICAL DISTANCING

PAKISTAN COVID-19 SNAPSHOT (Cumulative)



26,834,665Suspected





1,526,666 Confirmed



1,486,879 Recovered



9,426 Active



30,361 Deaths

PAKISTAN VACCINE STATS



First Dose 133,526,662 Last 24 hrs: 15,097



Fully Vaccinated 119,771,164 Last 24 hrs: 22,530



As on

4th April 2022

11,250,782,214

Booster Dose 6,505,852 Last 24 hrs: 7,696



Total Doses Administrated 243,150,094 Last 24 hrs: 38,472

Daily Confirmed cases and Lab. Tests

14.25%

(From 01 March 2020 till date) 10,000 80,000 Tests Performed Cases 9,000 70,000 8.000 60,000 7,000 ob,000 # 5,000 50.000 40,000 4,000 30,000 3,000 20,000 2.000 10,000 1,000

Positivity Rate by Major Cities/Districts

Districts	Weekly Trend	Test Conducted (Last 24hrs)	Positive Cases (Last 24hrs)	Positivity Rate (%)	
Abbottabad	~~~~	111	3	2.7%	
Swat	~	23	0	0.0%	
Peshawar	}	541	1	0.2%	
Faisalabad		952	0	0.0%	
Gujernawala	hummhan	1031	0	0.0%	
Gujrat		73	0	0.0%	
Lahore	7	4893	35	0.7%	
Multan	~~~~~~~~~~~~~~~~~~~~~~~~~~~~~~~~~~~~~~	143	0	0.0%	
Rawalpindi	~~~~	899	2	0.2%	
Islamabad	~~~	697	1	0.1%	
Karachi	\ \	406	5	1.2%	
Hyderabad	>	262	2	0.8%	
Mirpur	~~~~~~~~~~~~~~~~~~~~~~~~~~~~~~~~~~~~~~	33	1	3.0%	
Muzaffarabad	~~~~	29	0	0.0%	
Gilgit	m	249	0	0.0%	
Skardu	1 mm	38	0	0.0%	

Meetings & Coordination

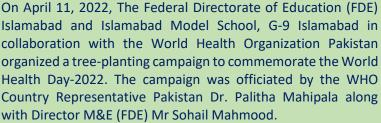








250



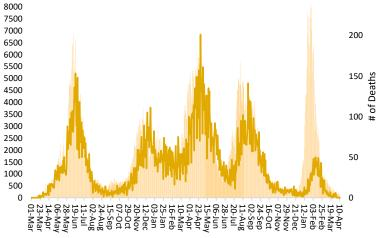
In his speech, Dr. Palitha stated that; social economic environment, physical environment, and individual characteristics and behavior are the main determinants of health. He noted that climate change is the biggest threat facing humanity today. He emphasized on the importance of trees in cleaning the environment and advised the students to plant trees by themselves as well as encourage their parents and families to do so. The school principal Mrs Ruqiya Parveen thanked Dr Palitha for choosing the school for this activity.

8500



Daily Incidence and Deaths

From 01 March 2020 till dates Cases —— Deaths



Summary Table by Province

Summary Table (Major Cities / Districts)

		Home or				
Districts	Stable	On low flow oxygen	On High flow oxygen	On Vent	elsewhere Isolation	
Mirpur	00	01	00	00	02	
Muzaffarabad	00	00	00	00	09	
Quetta	00	00	00	00	01	
Gilgit	00	00	00	00	19	
Islamabad	00	00	06	00	69	
Abbottabad	00	03	01	00	27	
Peshawar	00	08	10	09	124	
Swat	00	00	00	00	21	
Bahawalpur	00	00	00	02	03	
Faisalabad	00	05	13	01	09	
Gujranwala	00	00	00	00	00	
Lahore	02	00	15	20	131	
Multan	10	00	00	00	05	
Rawalpindi	00	00	00	00	00	
Hyderabad	00	00	00	00	1,022	
Karachi	00	23	23	08	3,327	

Provinces	Lab Status			Hospitalized				Ē	eq	Deaths	
	Tested Pos		sitive		Oxygen			ome ation	Total	Dea	
	Last 24hrs	Total (PCR+RA)	Last 24hrs	Total	Stable	On low flow	On High flow	On Vent.	Hor	Tc	Total
AJK	192	409,959	06	43,301	00	01	00	00	24	42,484	792
Balochistan	201	537,510	00	35,480	00	00	00	00	04	35,098	378
GB	397	256,516	01	11,719	00	00	00	00	30	11,498	191
Islamabad	697	2,788,031	01	135,127	00	00	06	00	69	134,029	1,023
KP	4,824	4,683,023	16	219,273	00	28	29	09	407	212,478	6,322
Punjab	13,880	10,792,162	40	505,412	15	37	70	23	1,032	490,677	13,558
Sindh	2,334	8,295,919	34	576,354	00	23	35	08	7,576	560,615	8,097

Contact Details Dr Palitha Mahipala

WHO Representative WHO Country Office Islamabad – Pakistan Tel: +92 51 9255183 Email: mahipalap@who.int

Dr Michael Lukwiya

Incident Manager WHO Country Office Islamabad - Pakistan Tel: +92 51 9255184 Email: lukwiyam@who.int