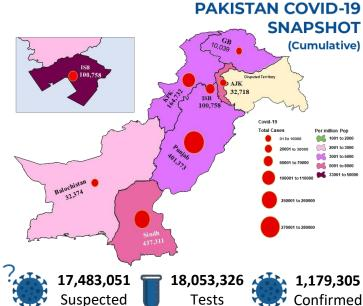
Sunday, 5th September 2021 (1 Year & 191 Days)



Pakistan

PAKISTAN COVID-19 SITUATION REPORT







Confirmed



11,438

Deaths





13.61%

Daily Changes Daily Changes Vaccine doses



5,289,724,918

0





92,249 Active



26,175 Deaths

PAKISTAN SNAPSHOT

(LAST 24hr)



57,592 **Suspected**



57,908 **Tests**



3,747 **Confirmed**



2,940 **Recovered**



5,506 **Critical**



PAKISTAN VACCINE STATS

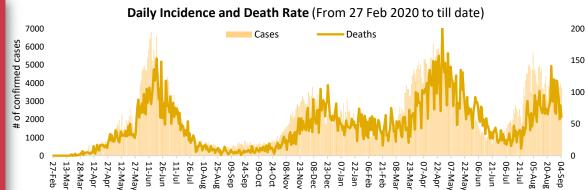
On 4th September 2021

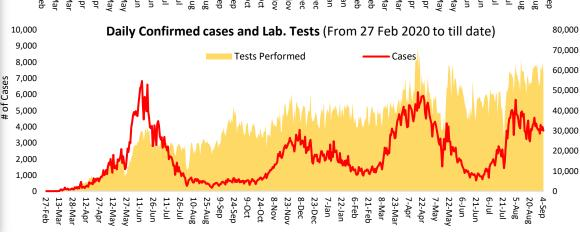
First Dose 45,498,115 Last 24 hrs: 795,476





Total Doses
Administrated
59,384,758
Last 24 hrs:
1,228,044





Gaps: 13.55 million USD



On 2nd September 2021, WHO Country Representative Pakistan, Dr Palitha Mahipala paid a visit to Khyber Medical University (KMU), Peshawar. The WR was received by the vice chancellor, KMU Prof. Dr Zia-ul-Haq. The two officials discussed the response to the current fourth wave of COVID-19.

The Vice chancellor and the WR later visited the Public Health Reference Lab (PHRL) in KMU and were received by the Director, Dr. Yasar Mehmood. The WR handed over the lab equipment, reagents, and Virus Transport Media (VTM) to be used in genomic sequencing for COVID-19 variants. The hand over ceremony was witnessed by among others; the Head of WHO sub office KPK, Dr. Babar Alam, and CEO Health care commission KPK, Dr. Maqsood Ali Khan.

In his remarks, the vice chancellor, KMU appreciated WHO Pakistan continuous support to the government in the COVID 19 response.

Positivity Rate by Major Cities/Districts

Districts	Daily Trend	Test Conducted (Last 24hrs)	Positive Cases (Last 24hrs)	Positivity Rate (%)	
Swat	- Martin Martin	752	22	2.9%	
Peshawar	was the same of th	1214	139	11.4%	
Faisalabad		1108	84	7.6%	
Gujernawala	haha	1468	57	3.9%	
Gujrat	andry_able_line	633	14	2.2%	
Lahore	MANAMANAMAN	6270	689	11.0%	
Multan	_ when who had a second	1980	67	3.4%	
Rawalpindi		2310	201	8.7%	
Islamabad		4864	266	5.5%	
Karachi		4718	458	9.7%	
Hyderabad	white when when	1676	179	10.7%	
Mirpur	MAN 18/4/ Hay Comment of the state of the st	115	20	17.4%	
Muzaffarabad	Hardy for man - made for my the man higher an	117	14	12.0%	

Summary Table by Province

Summary Table (Major Cities /Districts)

		Homo or				
Districts	Stable	On low flow oxygen	On High flow oxygen	On Vent	Home or elsewhere Isolation	
Mirpur	01	06	14	01	248	
Muzaffarabad	01	02	06	00	248	
Quetta	00	00	06	00	199	
Gilgit	00	06	11	00	82	
Islamabad	22	123	217	48	5,853	
Abbottabad	00	80	85	01	282	
Peshawar	00	48	401	46	1,280	
Swat	00	85	99	07	03	
Bahawalpur	00	17	85	15	595	
Faisalabad	18	44	347	11	2,512	
Gujranwala	00	09	93	11	55	
Lahore	81	77	311	191	2,432	
Multan	02	178	29	81	1,024	
Rawalpindi	00	59	139	30	1,874	
Hyderabad	05	35	32	01	3,190	
Karachi	91	168	387	64	44,456	

	Lab Status				Hospitalized				e on	pə	Deaths
Provinces	Tested		Pos	Positive		Oxygen			ati	Total	
	Last 24hrs	Total (PCR+RA)	Last 24hrs	Total	Stable	On low flow	On High flow	On Vent.	Hc	Total Recover	Total
AJK	785	282,585	104	32,718	07	15	42	01	2292	29,655	706
Balochistan	795	408,263	33	32,374	03	00	06	00	485	31,540	340
GB	591	177,256	23	10,039	05	15	25	00	350	9,469	175
Islamabad	4,864	1,926,016	266	100,758	22	123	217	48	5,853	93,622	873
KP	9,507	2,711,667	570	164,732	00	639	976	58	6,566	151,406	5,087
Punjab	23,665	6,913,458	1,738	401,373	215	808	1,414	375	22,981	363,541	12,039
Sindh	17,701	5,634,081	1,013	437,311	136	229	451	64	47,828	381,648	6,955

Contact Details

Dr Palitha Mahipala

WHO Representative

WHO Country Office

Islamabad – Pakistan

Tel: +92 51 9255183

Email: mahipalap@who.int

Dr Michael Lukwiya Incident Manager WHO Country Office Islamabad - Pakistan

Tel: +92 51 9255184 Email: lukwiyam@who.int