COVID-19 Epidemiological Bulletin, Afghanistan

Epidemiological Week 40 (3 – 9 Oct 2021)



Highlights of the week

As of week 40, **764,197** samples have been tested for COVID-19 by both public and private laboratories. Of this number, **470,368** (**61.5%**) samples were tested through public confirmatory laboratories.

In week 40, 216 new cases of COVID-19 (percent positivity 13.3) and 13 new deaths were reported. This is a 2% increase in cases and 8% increase in deaths compared to week 39 (Table 1).

Cumulatively, 155,508 confirmed cases (overall percent positivity 33.0) of COVID-19 with 7,225 associated deaths (CFR=4.6%) have been reported in Afghanistan since Feb 2020.

Table 1: Afghanistan's COVID-19 epidemiological overview, as of week 40

Indicator	New number in week 40	% of change compared to week 39	Cumulative number
# of COVID-19 samples tested in both public & private labs	2,588	-51%	764,197
# of COVID-19 samples tested in public labs	1,617	9%	470,368
# of COVID-19 lab confirmed cases (both public and private)	216	2%	155,508
#Recovered/discharged	1,139	-9%	126,242 (81.1%)
# of COVID-19 associated death	13	8%	7,225 (CFR=4.6)

Table 2: COVID-19 cases by region, as of week 40

	Region	# of new cases in week 40 (%)	% of change compared to week 39	Cumulative number (%)
Central East	~~~	6 (3 %)	-71%	44,024 (28.3%)
Central West		2 (1%)	NA	12,981 (8.3%)
East		55 (25%)	139%	16,929 (10.9%)
North	^^	6 (3%)	0%	13,768 (8.9%)
North East		56 (26%)	65%	17,036 (11%)
South	~~~~~~~~~~~~~~~~~~~~~~~~~~~~~~~~~~~~~~	56 (26%)	-27%	16,174 (10.4%)
South East	~	14 (6%)	NA	10,464 (6.7%)
West	Manua Ma	21 (10%)	-59%	24,132 (15.5%)
National	~	216 (100%)	2%	155,508 (100%)

In week 40, the highest number of COVID-19 cases were reported in the South and Northeast (56 cases and 56

cases, respectively) (**Table 2**). The top five provinces that reported positive cases include Nangarhar (**45** cases), Badakhshan (**36** cases), Kandahar (**31** cases), Helmand (**15** cases), and Kunar (**10** cases).

Overall, Afghanistan has reported 4,697 confirmed cases and 96 associated deaths among healthcare workers (HCWs) since 2020. To date, Herat, Kabul, Nangarhar, Balkh and Kunar reported the highest number of positive cases among HCWs.

Figure 1: Number of PCR tests conducted and 7-day moving average of percent positivity, as of 9 Oct 2021

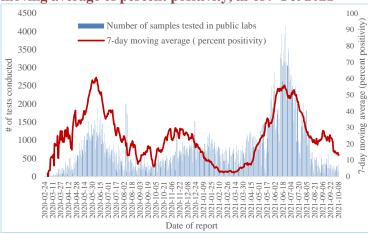


Figure 2: Epidemiological curve of COVID-19 cases in Afghanistan, as of 9 Oct 2021

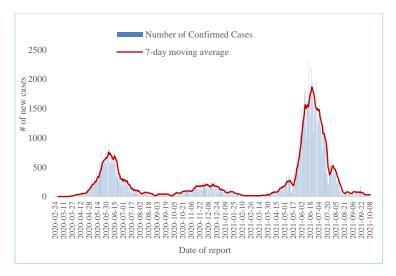


Figure 3: Epidemiological curve of COVID-19 associated deaths, as of 9 Oct 2021

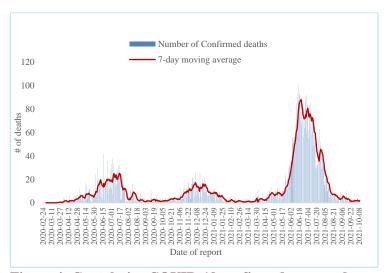
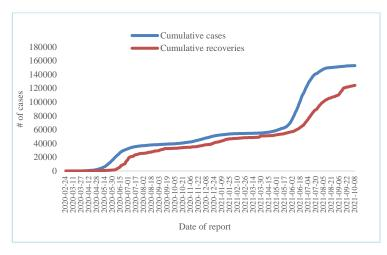


Figure 4: Cumulative COVID-19 confirmed cases and recoveries, as of 9 Oct 2021



Of the confirmed COVID-19 cases, 59% have been reported among males and 41% among females. Majority of cases have been reported among those aged 18-40 years.

Figure 5: Age distribution percentage of COVID-19 cases, 24 Feb 2020 to 9 Oct 2021



Of the COVID-19 associated deaths, 65% were reported among males and 35% among females. The trend indicates that deaths increased by age group, with most reported among 61-70 years old.

Figure 6: Age distribution percentage of COVID-19 associated deaths, 24 Feb 2020 to 9 Oct 2021

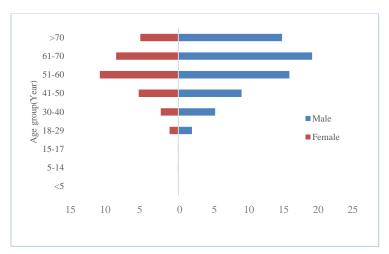
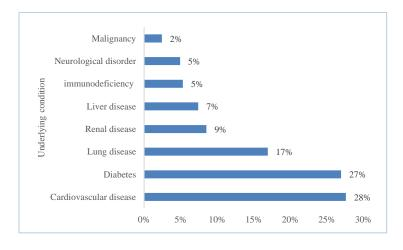


Figure 7: Proportion underlying conditions among COVID-19 associated deaths, as of 9 Oct 2021



COVID-19 Vaccination highlights



Percentage of total population who are fully vaccinated

Percentage of total

5.3%

Percentage of total population who are partially vaccinated

2.8%



Figure 8: Percentage of vaccinated individuals in targeted groups

Figure 9: Percentage of vaccinated individuals by gender

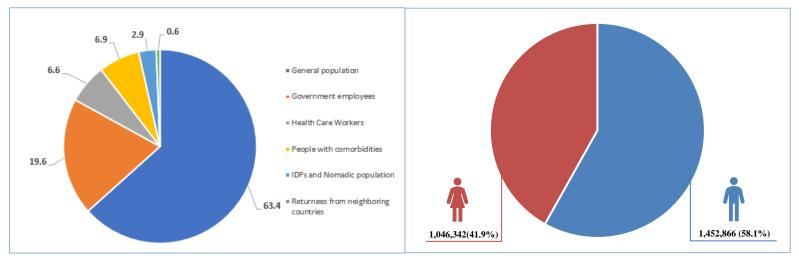
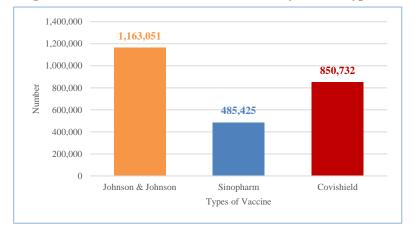


Figure 10: Vaccination doses administered by vaccine type



Data source: DHIS2-MoPH-Afghanistan

Total population: 31,390,171 (Ref: http://covid.moph-dw.org/#/)

Public dashboard: http://covid.moph-dw.org/#/