



Epidemiological Week 20 (15 - 21 May 2022)

Cumulative samples tested



589,592

In public laboratories only

New samples tested in week20



5,870

n public laboratories only

135 %

Cumulative confirmed cases 179,719

Cumulative percent positivity (30.4%)

New confirmed cases in week20



440

Weekly percent positivity (7%)

155 %

Cumulative confirmed deaths



7,698

CFR (4.28 %)

New confirmed deaths in week20



7

117 %

Weekly CFR (1.6%)

Key: **1** increasing **↓** decreasing **●** no change

Table 1: Summary of COVID-19 indicators in the last 8 weeks in Afghanistan (26 Mar – 21 May 2022)

Indicators	W13-22	W 14-22	W15-22	W16-22	W17-22	W18-22	W19-22	W20-22	Epi-curve
Samples tested (in public Labs)	4,275	5,222	3,771	3,713	3,271	884	4,356	5,870	
Confirmed cases	289	327	269	266	210	97	283	440	
Percent positivity (%)	7	6	7	7	6	11	6	7	
Confirmed deaths	9	5	2	4	1	2	6	7	
CFR (%)	3.1	1.5	0.7	1.5	0.5	2.1	2.1	1.6	

Highlights of the week

Since the beginning of the pandemic in Feb 2020, a total of **589,592** samples have been tested for COVID-19 through the public laboratories in the country.

In week20-2022, **5,870** samples were tested in public labs, of which 440 samples tested positive for COVID-19 (percent positivity **7**) and **7** new death was reported. This represents **55%** and **17%** increase in cases and deaths, respectively, compared to week 19 2022, **(Table 1)**. The trend will be closely monitored over the next weeks to confirm the increase observed during the last 2 weeks.

Cumulatively, 179,719 confirmed cases (overall percent positivity 30.4) of COVID-19 with 7,698 associated deaths (case fatality ratio = 4.28%) have been reported in Afghanistan since Feb 2020.

As of 21st May 2022, 90.5 %, cases have recovered.

In week 20, 2022, the highest numbers of COVID-19 cases were reported in the East and Central East regions (131 and 83 cases, respectively) (Table 2). The top five provinces that reported positive cases included Nangarhar (105 cases), Parwan (46 cases), Kabul (40 cases), Samangan (29 cases), and Badakhshan (21 cases).

The WHO supported building the in-country capacity for genome sequencing, after training of two national staff on sequencing techniques in Dubai (December 2021). The WHO supported the procurement of the Oxford Nanopore Sequencer with the reagents

and consumables. Initially, the plan is to conduct genome sequencing for COVID-19, with a plan to expand it to include other high-threat pathogens. The team is currently working on processing the COVID-19 samples for sequencing, the results will be shared when available.

Table 2: COVID-19 cases by region in Afghanistan, as of week 20, 2022 (15 – 21 May 2022)

Region	Epi-curve	# of new cases in week 20 (%)	% of change compared to week 19	Cumulative number (%)
Central East	~~\~	83 (19 %)	20%	49,124 (27.3%)
Central West		61 (14%)	65%	14,947 (8.3%)
East	~~~~	131 (30%)	138%	20,845 (11.6%)
North		37 (8%)	95%	14,934 (8.3%)
North East		57 (13%)	50%	18,958 (10.5%)
South	and he	13 (3%)	-63%	21,653 (12.1%)
South East	مساسم	58 (13%)	93%	11,803 (6.6%)
West	hanhan	0 (0%)	NA	27,455 (15.3%)
National	~~~~	440 (100%)	55%	179,719 (100%)

Overall, Afghanistan has reported 4,758 confirmed cases and 97 associated deaths among healthcare workers (HCWs) since 2020. To date, Herat, Kabul, Nangarhar, Balkh and Kunar reported the highest number of positive cases among HCWs.

Figure 1: Number of weekly PCR tests conducted and 2-week moving average of percent positivity in Afghanistan (24 Feb 2020 - 21 May 2022)

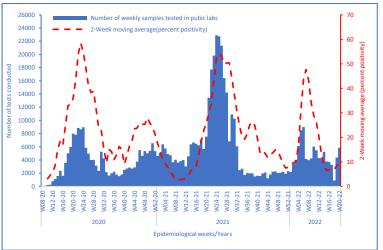


Figure 3: Weekly distribution of confirmed COVID-19 cases in Afghanistan (24 Feb 2020 - 21 May 2022)

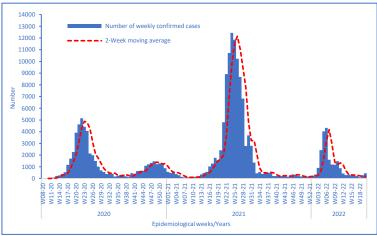
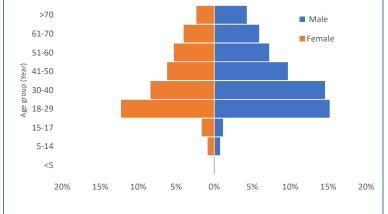


Figure 5: Age & sex distribution of COVID-19 cases in Afghanistan (24 Feb 2020 - 21 May 2022)



Of the confirmed COVID-19 cases, 58% have been reported among males and 42% among females. Majority of cases have been reported among those aged 18-40 years.

Figure 2: Geographic distribution of COVID-19 confirmed cases in Afghanistan (24 Feb 2020 - 21 May 2022)

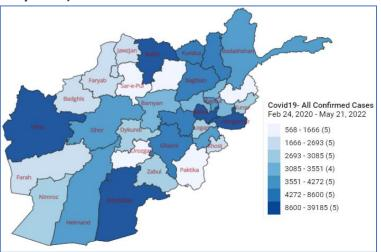


Figure 4: Weekly distribution of COVID-19 associated deaths in Afghanistan (24 Feb 2020 - 21 May 2022)

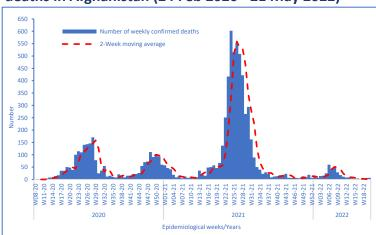
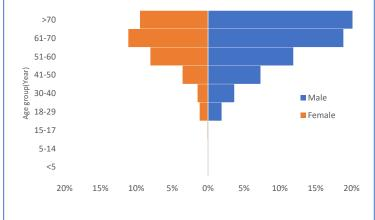


Figure 6: Age & sex distribution of COVID-19 associated deaths in Afghanistan (24 Feb 2020 - 21 May 2022)



Of the COVID-19 associated deaths, 65% were reported among males and 35% among females. The trend indicates that most reported deaths were among those aged over 70 years.

Figure 7: Proportion of underlying medical conditions among COVID-19 associated deaths in Afghanistan, 24 Feb 2020 - 21 May 2022 (n=1,748)

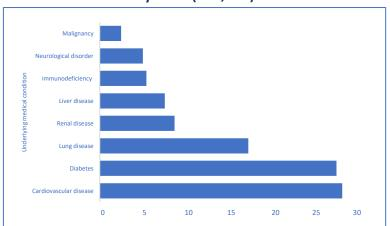
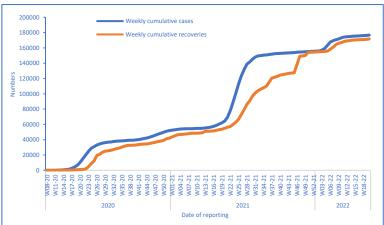


Figure 8: Weekly cumulative COVID-19 confirmed cases and recoveries in Afghanistan (24 Feb 2020 - 21 May 2022)



COVID-19 Vaccination highlights

Number of individuals who are fully vaccinated:

4,758,217

Number of individuals who are partially vaccinated:

1,360,055

People who have received at least one dose of any vaccine:

6,118,272

Proportion of total population who are fully vaccinated

12.1%



Proportion of total population who are partially vaccinated

3.5%



Figure 9: Distribution of individuals who received at least one dose by target group in Afghanistan, as of 21 May 2022

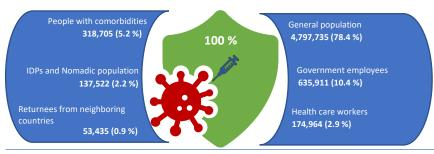
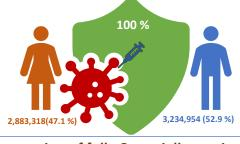


Figure 10: Distribution of administered doses by gender in Afghanistan, as of 21 May 2022



COVID-19 vaccination campaign Figure 11: Proportion of fully & partially vaccinated individuals by province in Afghanistan, as of 21 May 2022

COVID-19 vaccination campaign is planned to take place in June 2022. The campaign will be conducted through 473 mobile vaccination teams in addition to 559 fixed sites (including Regional, provincial and district hospitals and some comprehensive health centers. The campaign will be conducted in the 34 provinces, targeting more than 5 million adult population aged 18 years and above using J&J and Sinopharm vaccines. Enough vaccine stock is available in country with more than 7 million doses to enable the campaign.

Contacts for further information:

- Dr. Mohamed Moustafa Tahon: Epidemiologist WHE, WHO-CO, (tahonm@who.int)
- Hafizullah Safi: Data Management Officer WHO-CO (safih@who.int)
 Total population: 39,269,174 (Ref: UN estimation, AFG_CMYP_2022)
 Data source: DHIS2-MoPH-Afghanistan, Public dashboard: http://covid.moph-dw.org/#/