



Epidemiological Week 24 (12 – 18 June 2022)

Cumulative samples tested

H

618,044

In public laboratories only

New samples tested in week24



9,395

In public laboratories only

130 %

Cumulative confirmed cases

181,670

Cumulative percent positivity (29.3%)

12 %

New confirmed cases in week24



519

Weekly percent positivity (6%)

Cumulative confirmed deaths



7,713

CFR (4.2 %)

New confirmed deaths in week24



K

1 200 %

Weekly CFR (0.6%)

Key: **1** increasing **↓** decreasing **●** no change

Table 1: Summary of COVID-19 indicators in the last 8 weeks in Afghanistan (23 Apr – 18 Jun 2022)

Indicators	W 17-22	W18-22	W 19-22	W20-22	W21-22	W22-22	W23-22	W24-22	Epi-curve
Samples tested (in public Labs)	3,271	884	4,356	5,870	5,212	6,610	7,235	9,395	
Confirmed cases	210	97	283	440	457	512	463	519	•
Percent positivity (%)	6	11	6	7	9	8	6	6	1
Confirmed deaths	1	2	6	7	3	8	1	3	
CFR (%)	0.5	2.1	2.1	1.6	0.7	1.6	0.2	0.6	

Highlights of the week

Since the beginning of the pandemic in Feb 2020, a total of 618,044 samples have been tested for COVID-19 through the public laboratories in the country.

In week 24-2022, 9,395 samples were tested in public labs, of which 519 samples tested positive for COVID-19 (percent positivity 6) and 3 new deaths were reported. This represents 12% and 200% increase in cases and deaths, respectively, compared to week 23-2022, (Table 1). The increase in number of testing is due to the performing COVID-19 test for Hujaj, from 11 Jun 2022, 3724 samples were tested for Hujaj and out of them only 3 samples were tested positive. Cumulatively, 181,670 confirmed cases (overall percent positivity 29.3) of COVID-19 with 7,713 associated deaths (case fatality ratio = 4.2%) have been reported in Afghanistan since Feb 2020.

As of 18th June 2022, 90.1 %, of cases have recovered.

In week 24-2022, the highest numbers of COVID-19 cases were reported in the East and Central West regions (112 and 101 cases, respectively) (Table 2). The top five provinces that reported positive cases included Nangarhar (88 cases), Parwan (86 cases), Paktya (55 cases), Kabul (50 cases), and Badghis (24 cases).

The WHO supported building the in-country capacity for genome sequencing, after training of two national staff on sequencing techniques in Dubai (December 2021). The WHO supported the procurement of the Oxford Nanopore Sequencer with the reagents

and consumables. Initially, the plan is to conduct genome sequencing for COVID-19, with a plan to expand it to include other high-threat pathogens. The team is currently working on processing the COVID-19 samples for sequencing, the results will be shared when available.

Table 2: COVID-19 cases by region in Afghanistan, as of week 24, 2022 (12 – 18 Jun 2022)

Region	Epi-curve	# of new cases in week 24 (%)	% of change compared to week 23	Cumulative number (%)
Central East	~~~	97 (19 %)	-4%	49,558 (27.3%)
Central West		101 (19%)	58%	15,161 (8.3%)
East		112 (22%)	-20%	21,472 (11.8%)
North		15 (3%)	-53%	15,031 (8.3%)
North East		33 (6%)	-27%	19,106 (10.5%)
South	and the	35 (7%)	67%	21,777 (12.0%)
South East	~~~	91 (18%)	90%	12,037 (6.6%)
West	hunha	35 (7%)	NA	27,528 (15.2%)
National	~~~~	519 (100%)	12%	181,670 (100%)

In week 24-2022, No new confirmed cases have been reported among health care workers.

Overall, Afghanistan has reported 4,763 confirmed cases and 97 associated deaths among healthcare workers (HCWs) since 2020. To date, Herat, Kabul, Nangarhar, Balkh and Kunar reported the highest number of positive cases among HCWs.

Figure 1: Number of weekly PCR tests conducted and 2-week moving average of percent positivity in Afghanistan (24 Feb 2020 – 18 Jun 2022)

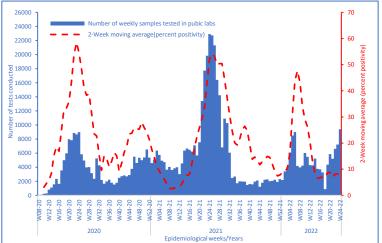


Figure 3: Weekly distribution of confirmed COVID-19 cases in Afghanistan (24 Feb 2020 - 18 Jun 2022)

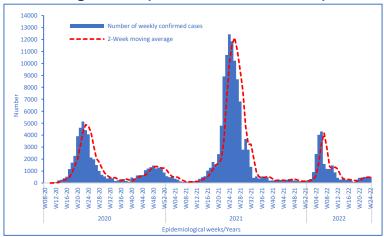
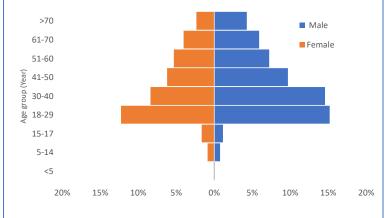


Figure 5: Age & sex distribution of COVID-19 cases in Afghanistan (24 Feb 2020 - 18 Jun 2022)



Of the confirmed COVID-19 cases, **58%** have been reported among males and **42%** among females. Majority of cases have been reported among those aged **18-40** years.

Figure 2: Geographic distribution of COVID-19 confirmed cases in Afghanistan (24 Feb 2020 - 18 Jun 2022)

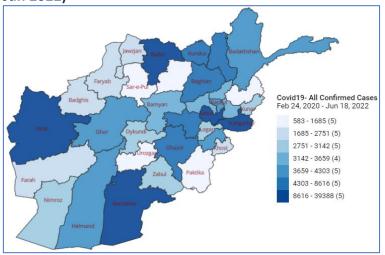


Figure 4: Weekly distribution of COVID-19 associated deaths in Afghanistan (24 Feb 2020 - 18 Jun 2022)

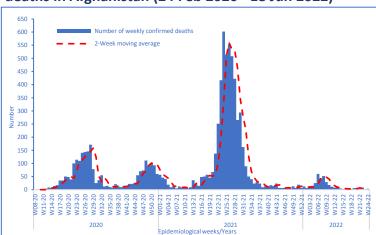
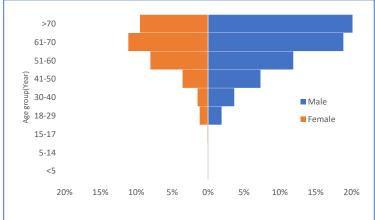


Figure 6: Age & sex distribution of COVID-19 associated deaths in Afghanistan (24 Feb 2020 - 18 Jun 2022)



Of the COVID-19 associated deaths, 65% were reported among males and 35% among females. The graph indicates that most reported deaths were among those aged over 70 years.

Figure 7: Proportion of underlying medical conditions among COVID-19 associated deaths in Afghanistan, 24 Feb 2020 - 18 Jun 2022 (n=1,786)

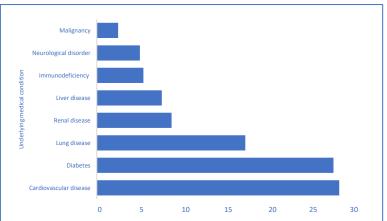


Figure 8: Weekly cumulative COVID-19 confirmed cases and recoveries in Afghanistan (24 Feb 2020 - 18 Jun 2022)

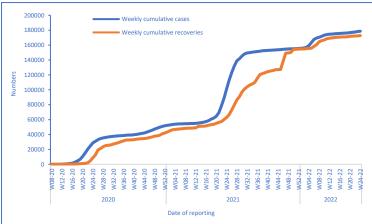
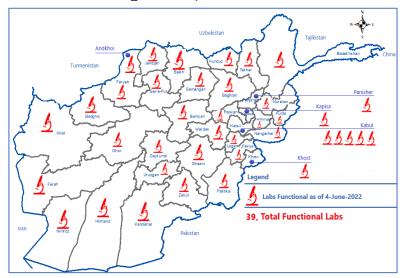


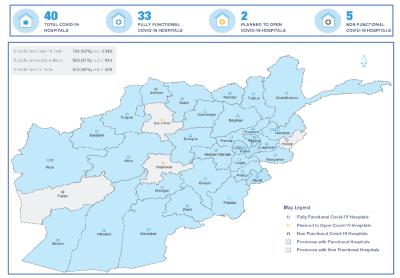
Figure 9: COVID-19 confirmatory diagnostic public laboratories in Afghanistan, as of 18 Jun 2022



Laboratory functionality updates:

- The WHO has supported the establishment of COVID-19 laboratories since the start of the pandemic. The support included the provision of diagnostic equipment, infrastructure, capacity building and human resources.
- As of 18 June 2022, there are 39 functional COVID-19 laboratories distributed across 34 provinces. The testing capacity is 9,800 tests/24 hours.

Figure 10: COVID-19 hospitals status run by MoPH and other partners in Afghanistan, as of 18 Jun 2022



COVID-19 designated hospitals updates:

- Since the pandemic started in Afghanistan in 2020, the WHO supported 40 COVID-19 hospitals.
- However, as of 18 June, 33 out of the 40 hospitals are fully functional, with 2 additional hospitals are planned to reopen in the next few weeks.
- The currently functional 33 hospitals include 732 beds (522 isolation beds and 210 ICU beds).

COVID-19 Vaccination highlights

Number of individuals who are fully vaccinated:

4,976,613

Number of individuals who are partially vaccinated:

1,375,325

People who have received at least one dose of any vaccine:

6,351,938

Proportion of total population who are fully vaccinated

12.7%



Proportion of total population who are partially vaccinated

3.5%



Figure 11: Distribution of individuals who received at least one dose by target group in Afghanistan, as of 18 Jun 2022




Figure 12: Distribution of administered doses by gender in Afghanistan, as of 18 Jun 2022

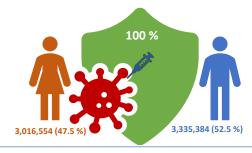
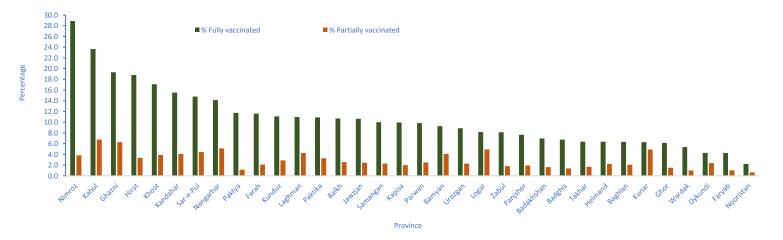


Figure 13: Proportion of fully & partially vaccinated individuals by province in Afghanistan, as of 18 Jun 2022



COVID-19 vaccination campaign

- Currently, there are 370 fixed sites supported by WHO, UNICEF, CORDAID and Swedish Committee. There are ongoing discussions with the National EPI to establish additional 313 fixed sites for covid-19 vaccination. Whereas 1390 mobile teams will be established for COVID-19 vaccination campaign. The campaign is planned to launch in June 2022.
- As the Haj season is coming, the WHO in coordination with the Ministry of Public Health is supporting the testing of Hujaj for COVID-19 and also for vaccinating them.
- The target number of Hujaj for testing and vaccination is around 7,500.
- Testing and vaccinating Hujaj started on 11 June 2022, as of 18 June 2022 a total of 3724 samples have been tested from which only 3 samples were tested positive for COVID-19.

Contacts for further information:

- Dr. Mohamed Moustafa Tahon: Epidemiologist WHE, WHO-CO, (tahonm@who.int)
- Hafizullah Safi: Data Management Officer WHO-CO (safih@who.int)
 Total population: 39,269,174 (Ref: UN estimation, AFG_CMYP_2022)
 Data source: DHIS2-MoPH-Afghanistan, Public dashboard: http://covid.moph-dw.org/#/