

AFGHANISTAN

INFECTIOUS DISEASE OUTBREAKS SITUATION REPORT | Epidemiological week #16-2023



No. 16/(16 to 22 Apr)

Disease Outbreaks	AWD (May 22 - Apr 23)	ARI (Oct 22 - Apr 23)	COVID-19 (Feb 20 - Apr 23)	Pertussis (Jan 22 - Apr 23)	Measles (Jan 22 - Apr 23)	Dengue fever (Jun 22 - Apr 23)
Cumulative Cases (Data from 549 (89.5%) out of 613 surveillance sentinel sites)	283,005	5,549,882	214,097	1,224	88,793	1,433
Death (CFR %)	107 (0.04)	1,734 (0.03)	7,887 (3.70)	15 (1.22)	422 (0.47)	3 (0.20)

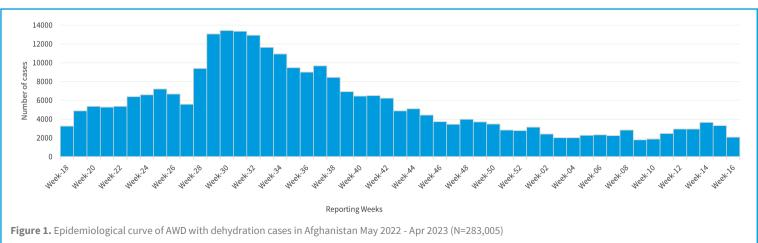
Acute Watery Diarrhea (AWD) with Dehydration Outbreak (01 May 2022 to 22 Apr 2023)

Table 1: summary of the AWD with Dehydration outbreak in the last eight weeks (26 Feb – 22 Apr 2023)

Indicators	W09	W10	W11	W12	W13	W14	W15	W16	Epi-curve
Suspected cases	1,815	1,878	2,486	2,942	2,954	3,639	3,314	2,083	
% Change cases	-36.0	3.5	32.4	18.3	0.4	23.2	-8.9	-37.1	
Suspected deaths	0	1	0	0	2	3	5	2	
CFR (%)	0.00	0.05	0.00	0.00	0.07	0.08	0.15	0.10	

- •The number of AWD with dehydration cases shows an increase since 18 March 2023 onwards, the epi curve shows upward trend between week 10-14, 2023 which could be linked with the start of new season (spring) in some of the provinces, however an observed decrease over the last two weeks could be explained by underreporting due to long EID holidays (Figure 1).
- During week 16-2023, a total of 2,083 new AWD cases with dehydration and 2 new deaths were reported which represents 37.1% decrease in the number of cases compared to the previous week.
- •The new suspected deaths were (1 Females and 1 male) from Kabul (1) and Nimroz (1) provinces.

- •Out of 283,005 cases, 157,022 (55.5%) were children below 5 years and 141,271 (49.9%) were females.
- •A total of 3,556 RDT tests were conducted among suspected AWD with dehydration cases.
- •The first case of AWD with dehydration were reported on 04 May 2022 from Kandahar city of Kandahar province and now is reported from 178 districts in all 34 provinces (Figure 2).





AFGHANISTAN

AWD with dehydration attack rate per 1,000 population by province As of 22 Apr 2023

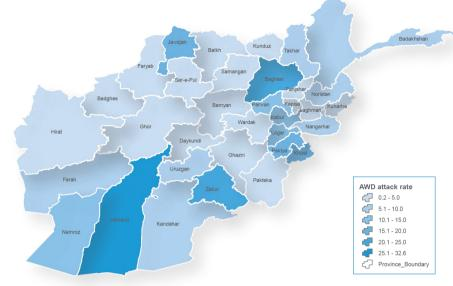


Figure 2. AWD with dehydration attack rate per 1,000 population by province in Afghanistan, May 2022 - Apr 2023

Response to the AWD Outbreak

Leadership and Coordination

- •Regular biweekly AWD task force meetings are conducted among the partners to prepare for the next season of AWD outbreak response.
- Emergency and Preparedness Response Committees (EPR) are active at the provincial level.

Surveillance

- •Surveillance support teams (SSTs) are actively participating in outbreak investigation and response activities in 34 provinces.
- •Totally, 1,018 medical officers and community health supervisors (CHSs) have been trained on procedures of community event-base surveillance (EBS) in 6 provinces (Kabul, Badakhshan, Bamyan, Herat, Kandahar and Nangarhar).
- •Totally, 1,018 medical officers and community health supervisors (CHSs) have been trained on procedures of community event-base surveillance (EBS) in 6 provinces (Kabul, Badakhshan, Bamyan, Herat, Kandahar and Nangarhar).
- •Supervisory visits have been conducted in different provinces to strengthen early detection and timely response to AWD outbreaks.

Case Management

•During last week, 33 medical officers (25 male and 8 female) were trained on AWD case management in Kabul province. Totally 292 health care workers (HCWs) have been trained on AWD case management since the beginning of 2023.

Laboratory and Supplies

As part of the preparedness plan for 2023 season:

•A total of 3,750 Cary Blairs and 325 kits of RDTs were prepositioned at 34 provinces for supporting specimen collection and confirmation of AWD cases with dehydration.

•Forty laboratory technologists, from regional reference labs (RRLs) (5), provincial PCR labs (28), infectious diseases hospital (IDH) (2), Afghan Japan Hospital Lab (1) and the central public health laboratory (CPHL) (4), were trained on sample collection, transportation, and impact of sample quality on lab results.

WASH and RCCE

During the period 02 Apr-15 Apr 2023, the following activities carried out as WASH response:

- •As part of AWD with dehydration prevention activities for upcoming summer season, Community-Led Total Sanitation (CLTS) implementation was ongoing in Daikundi, Paktika, Bamiyan, Ghazni, and Parwan provinces which will be resulted in certification of 270 communities as open defecation free (ODF) areas by improving 1,107 latrines and building 516 new latrines.
- •Safe drinking water was provided to more than 26,000 individuals in (Daikundi, Ghazni, Kapisa, Khost, Paktika, Paktia, Logar and Parwan) provinces.
- •Hygiene facilities were provided to 4,800 individuals by distributing 1,200 consumable kits Northern region.
- •In response to AWD outbreak, UNICEF has prepositioned (chlorine, Sprayers, Soap, water purification tablets and bacteriological H2S kits).
- •Safe drinking water was provided to more than 41,600 individuals in Abkamari, Qala-e- Naw and Moqur district of Ghour province by solar powered system-house connections.



Acute Respiratory Infection (ARI) (01 Oct 2022 to 22 Apr 2023)









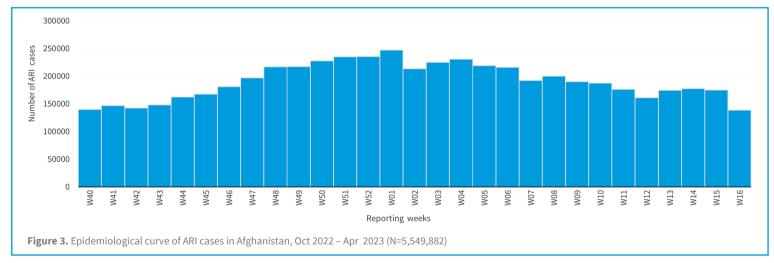
Influenza lab confirmed cases



Table 2: summary of the acute respiratory infection outbreak in the last eight weeks (26 Feb – 22 Apr 2023)

	_								
Indicators	W09	W10	W11	W12	W13	W14	W15	W16	Epi-curve
Suspected cases	190,123	187,716	176,562	161,213	174,873	177,785	175,003	138,975	
% Change cases	-5.1	-1.3	-5.9	-8.7	8.5	1.7	-1.6	-20.6	
Suspected deaths	46	60	48	78	49	43	49	25	
CFR (%)	0.02	0.03	0.03	0.05	0.03	0.02	0.03	0.02	

- The number of ARI cases are decreasing which could be due to end of the winter season, the epi curve shows decline in the number of ARI cases since week 4-2023 onwards, followed by stabilization in the number of cases for the last few weeks (Figure 3).
- During week 16-2023, a total of 138,975 new ARI cases and 25 new deaths were reported which indicates 20.6% and 49.0% decrease in the number of cases and deaths respectively.
- Since Oct 2022, out of the total 5,549,882 ARI cases, representing 16.9% of the total population of Afghanistan, 2,513,415 (45.3%) were children below 5 years of age and 2,886,124 (52.0%) were females.



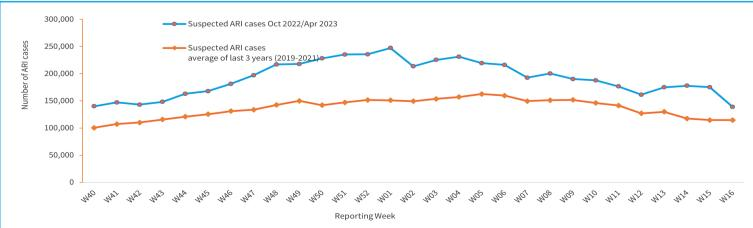


Figure 4 shows decline in the number of ARI cases between week 4-12, 2023, followed by stabilization for 3 weeks and a decline during last week compared to previous weeks.

Figure 4. Comparison of ARI trend curve using 3 years average (2019-2021) vs Oct 2022 – Apr 2023, in Afghanistan



Response to Acute Respiratory Infection outbreak

- •The provincial NDSR team through provincial EPR committee is leading the outbreak response activities.
- •Surveillance is conducted by the SSTs and case management is done by the BPHS/EPHS implementing partners.
- •A total of 40 samples were collected and shipped to CPHL/NIC for testing, last week.
- •As Since the beginning of the outbreak, a total of 512 ARI case management kits and 960 packs of essential antibiotics were distributed in the 13 highly affected provinces.

COVID-19 (24 Feb 2020 — 22 Apr 2023)

Cumulative samples tested
826,938
In public laboratories only

18.5%

New samples tested in week 16

3,854
In public laboratories only

Cumulative confirmed cases
214,097

Cumulative percent positivity (25.8%)

1.9%

New confirmed cases in week 16

1,209

In public laboratories only

Cumulative confirmed deaths
7,887
CFR (3.7%)

New confirmed deaths in week 16

Weekly CFR (0.2%)

Proportion of population*

who are received booster dose 2.7%

Key: ● Increasing ● Decreasing ● No change

COVID-19 Vaccination highlights



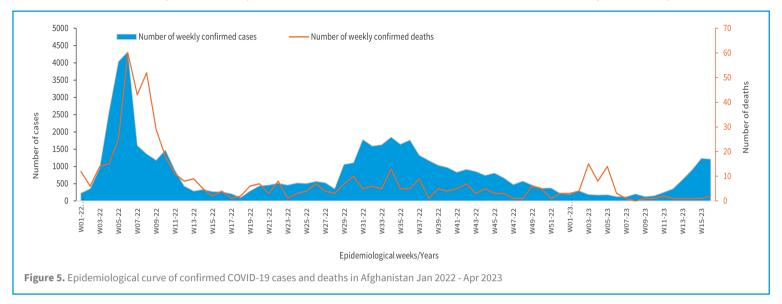
Table 3: Summary of COVID-19 indicators in the last 8 weeks in Afghanistan (26 Feb - 22 Apr 2023)

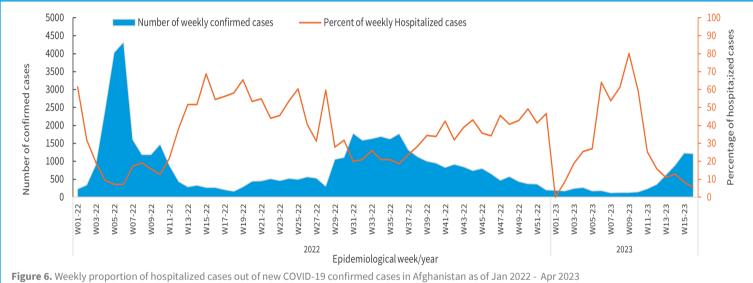
Indicators	W09	W10	W11	W12	W13	W14	W15	W16	Epi-curve
Samples tested (in public Labs)	2,454	2,894	4,050	2,288	3,435	4,163	4,730	3,854	
Confirmed cases	126	148	245	353	616	891	1233	1209	
% Change cases	-2.3	17.9	65.5	44.1	74.5	44.6	38.4	-1.9	/
Percent positivity (%)	5.1	5.1	6.0	15.4	17.9	21.4	26.1	31.4	
Deaths	1	1	2	1	1	1	1	2	
CFR (%)	0.8	0.7	0.8	0.3	0.2	0.1	0.1	0.2	***

- •The number of confirmed Covid-19 cases are increasing, the epi curve in figure 5 shows increasing trend since week 10-2023.
- Since the beginning of the pandemic in Feb 2020, a total of 826,938 samples have been tested for COVID-19 through public laboratories.



• In week 16-2023, 3,854 samples were tested in public labs, of which 1,209 samples were positive for COVID-19 (test positivity of 26.2%) and 2 new deaths were reported. This represents 1.9% decrease in the number of confirmed cases, compared to the previous week.





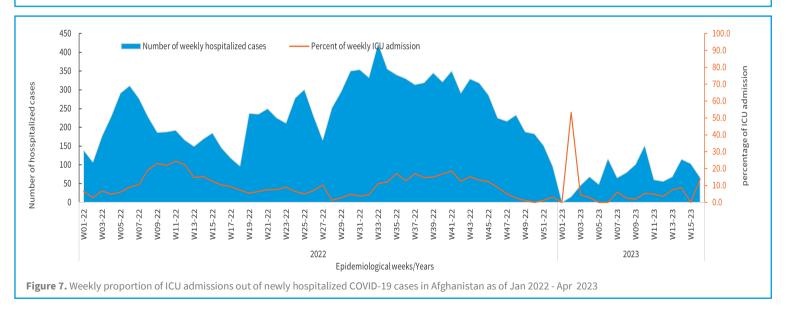








Table 4: summary of the suspected pertussis outbreak in the last eight weeks (26 Feb – 22 Apr 2023)

	_	_	_	_	_	_	_	_	
Indicators	W09	W10	W11	W12	W13	W14	W15	W16	Epi-curve
Suspected cases	3	6	10	12	26	13	35	13	
% Change cases	-75.0	100.0	66.7	20.0	116.7	-50.0	169.2	-62.9	/
Suspected deaths	0	0	0	0	0	0	0	0	• • • • • • • • • • • • • • • • • • • •
CFR (%)	0.0	0.0	0.0	0.0	0.0	0.0	0.0	0.0	• • • • • • • • • • • • • • • • • • • •
	•	•		•	•	•	•	•	•

- The number of pertussis cases are slightly increasing, the epi curve shows a low-level gradual increase since week-10 2023 (Figure 9).
- During week 16-2023, a total of 13 new suspected pertussis cases were reported from 3 provinces, Kapisa (9), Mazar (2), Nuristan (2); this brings the total number of suspected cases to 1,224 from 20 provinces.
- Out of the total 1,224 cases, 875 (71.5%) were children below 5 years and 577 (47.1%) were females.

AFGHANISTAN

Geographical Distribution of Suspected Pertussis Cases by Province As of 22 Apr 2023

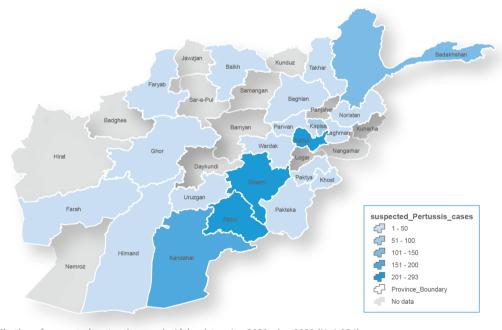
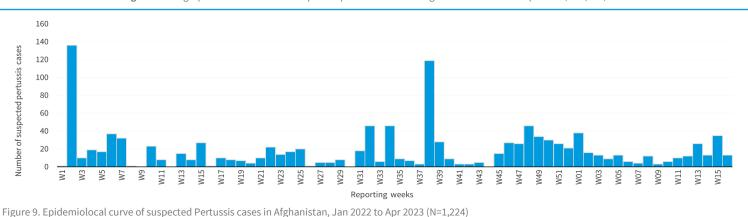


Figure 8. Geographical distribution of suspected pertussis cases in Afghanistan Jan 2022 - Apr 2023 (N=1,224)



Measles Outbreak (01 Jan 2022 to 22 Apr 2023)









7,053
Lab confirmed cases



57.7% Test positivity ratio

Table 5: summary of the suspected measles outbreak in the last eight weeks (26 Feb – 22 Apr 2023)

			_	_	_		_	_		
	Indicators	W09	W10	W11	W12	W13	W14	W15	W16	Epi-curve
	Suspected cases	807	897	786	685	709	721	649	554	
	% Change cases	-7.3	11.2	-12.4	-12.8	3.5	1.7	-10.0	-14.6	
	Suspected deaths	0	4	5	1	2	3	0	1	
[CFR (%)	0.0	0.4	0.6	0.1	0.3	0.4	0.0	0.2	
		•	•	•	•		•	•		· /

- The number of measles cases are decreasing, the epi curve shows a gradual reduction in the number of suspected measles cases since week 11-2023 (Figure 11).
- During epidemiological week 16-2023, a total of 554 suspected cases and 1 new death were reported which indicates 14.6% decrease in the number of cases, compared to the last week.
- Out of the total 88,793 cases, 68,081 (76.7%) were children under 5 years of age and 43,114 (48.6%) were females.

AFGHANISTAN

Suspected measles attack per 1,000 population of by province As of 22 Apr 2023

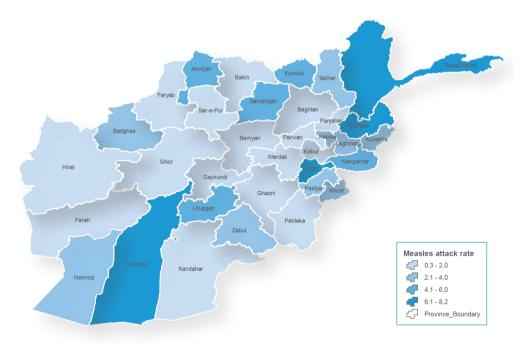


Figure 10. Suspected measles attack rate per 1,000 population of by province in Afghanistan Jan 2022 - Apr 2023 (N=88,793)

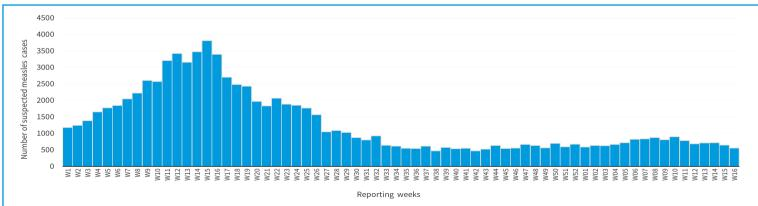
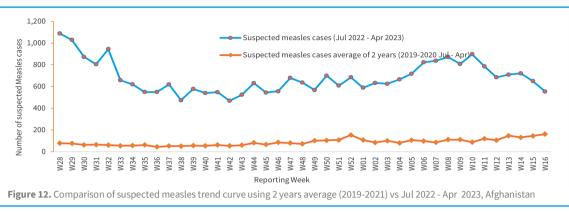


Figure 11. Epidemiological curve of suspected measles cases in Afghanistan, Jan 2022 to Apr 2023 (N=88,793)





The weekly number of suspected measles cases indicates an increase since week 1-2023, followed by a decline observed since week 11, compared to the average of last 3 years.

Response to Measles outbreak

- During the last week, around 300 children aged 9-59 months were vaccinated for measles as a response to outbreak by the implementing partners (NGOs) in different province. This brings the total number of vaccinated children by NGOS during 2023 to 6,856 in outbreak affected areas across the county.
- The national measles immunization campaign was conducted during November December 2022; immunizing 5.3 million children aged 9-59 months in 329 planned districts of 34 provinces across the country (almost 99% admin coverage).
- Since December 2021, around 11 million children (aged between 6 months to 14 years) have been vaccinated through 5 different measles outbreak response and national immunization campaigns in 34 provinces.
- A total of 593 measles case management kits have been supplied to 28 provinces in 7 regions across the country to support case management.

Dengue Fever Outbreak (01 Jun 2022 to 22 Apr 2023)



Total Cases







383
Lab confirmed cases



Test positivity ratio

Table 6: summary of the Dengue fever outbreak in the last eight weeks (26 Feb – 22 Apr 2023)

Indicators	W09	W10	W11	W12	W13	W14	W15	W16	Epi-curve
Suspected cases	8	12	18	10	14	19	7	15	
% Change cases	-20.0	50.0	50.0	-44.4	40.0	35.7	-63.2	114.3	
Deaths	0	0	0	0	0	1	0	0	
CFR (%)	0.0	0.0	0.0	0.0	0.0	5.3	0.0	0.0	
	•		•	•	•			•	· /

- The number of confirmed dengue cases remained stabilized at the lower level since the beginning of 2023 (Figure 13), the situation needs to be closely monitored given the starts of the season for vector breeding in Nangarhar province.
- A total of 15 suspected dengue fever cases with no new death have been reported during week 16-2023, all cases were reported from Nangarhar province, which brings the total number of cases and deaths to 1,433 and 3, respectively.
- Out of 1,433 reported cases, 381 (26.6%) were females and 1,415 (98.7%) were over 5 years of age.

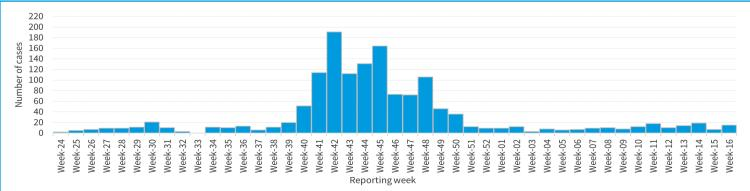


Figure 13. Epidemiological curve of dengue fever cases in Afghanistan Jun 2022 - Apr 2023 (N=1,433)



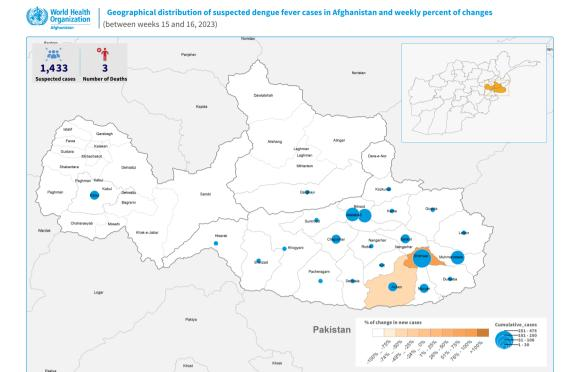


Figure 14. Hotspot areas of dengue fever cases and percent change of new cases in Afghanistan, Jun 2022 - Apr 2023

Response to the dengue fever outbreak

- During last week, 200 health care workers (HCWs) were trained on dengue case management in Nangarhar province.
- Since July 2022 a total of 9 PCR kits (sufficient for testing 720 samples) have been delivered to the Nangarhar regional reference lab (RRL) and 4 dengue ELISA kits (sufficient for testing 320 samples) to central public health laboratory (CPHL), infectious disease hospital (IDH) and Nangarhar regional reference lab (RRL) to support the confirmation of diagnosis among suspected dengue cases.
- Overall, 1,000 Kgs of larvicides have been released and distributed to Nangarhar sub-office to support dengue fever vector control activities.

ion whatsoever on the part of the World Health Organization (WHO) concerning the legal status of any country, territory, city or area

- Surveillance support and entomology teams in addition to surveillance activities (case detection, reporting and sample collection) monitor the outbreak situation.
- Health education sessions were conducted in two villages of hotspot areas (Jalalabad city and Shinwar district) for increasing public awareness regarding source reduction activities as well as how to protect themselves from being infected.

CCHF highlights

- Between Jan 2022-Apr 2023, a total of 397 suspected CCHF cases were reported from 26 provinces, out of which 304 cases (76.9%) were males and all were over five years of age. out of the total reported cases, 105 (26.5%) were lab confirmed using PCR.
- Between Jan-2022-April 2023, a total of 22 CCHF associated deaths were reported from 10 provinces including 9 deaths from 5 North Region provinces, Balkh (4), Samangan (1), Jawzjan (1), Faryab (1) and Takhar (2).
- No new CCHF associated deaths have been reported in the last 16 weeks.
- The CCHF cases are managed in the health facilities according to the national guidelines.

ations used on this map do not imply the expression of any op

- •2,000 double bags and 500 doses ribavirin needed for the treatment of CCHF were procured and distributed to all regions.
- A total of 91 healthcare workers (in 33 provinces) were trained on CCHF case management protocol in the country.

Note: MOPH is the source of epidemiological data

Contact us for further information:

- Dr. Alaa AbouZeid, MD, MPH, MSc, PhD: Health Emergencies Team Lead, WHO-CO, (abouzeida@who.int)
- Dr. Mohamed Tahoun, MD, MPH, PhD: Head of Infectious Hazard Preparedness, WHO-CO, (tahounm@who.int)
- Dr. Mohammad Omar Mashal, MD, PhD: National Surveillance Officer WHO-CO, (mmashal@who.int)
- Mr. Hafizullah Safi, BSF, MBA, MPH: Data Management Officer, WHO-CO, (safih@who.int)