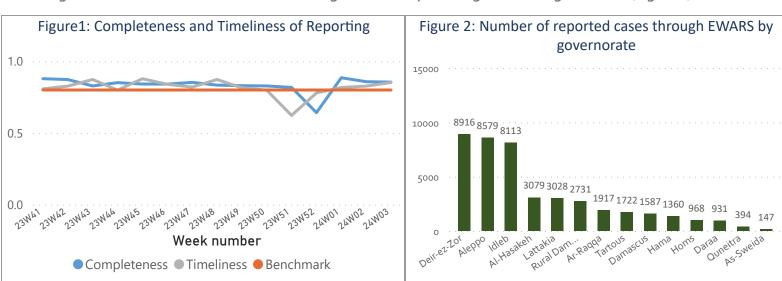


Highlights

- A total of 217,271 consultations were recorded in all the 14 governorates
- The leading causes of morbidity among all age groups were Influenza Like Illness 26,637 (61.27%) and Acute Diarrhea 10,394 (23.91%).
- A total of 8 AWD cases were reported during this week, and the total number of AWD cases reported since the start of the outbreak is 11040
- 1 AFP cases reported in Al-Hasakeh (1).
- 19 suspected measles cases in Idleb (15) Deir-ez-Zor (2) Homs (1) Hama (1)



Performance Indicators

• A total of 1,286 out of 1,504 active reporting sites (85.51%) in all 14 governorates of Syria reported through EWARS, with 85.23% timeliness among those sites providing data during the week (Figure 1)

Morbidity

• A total of 217,271 consultations were recorded in 1286 health facilities in 14 governorates. Among them, 43,472 cases were EWARS notifiable health conditions (Figure 2)

• The leading causes of morbidity among all age groups were Influenza Like Illness 26,637 (61.27%) and Acute Diarrhea 10,394 (23.91%).

• Of the 43,472 total reported cases, 51.36% (22,326) were female, and 41.13% (17,878) were children under 5 years old

• Children under 5 years of age 59.5% of cases are ILI, and ILI representing 62.51% of the cases above 5 years during this reporting period (Figure 3)

• The proportional morbidity of ILI is 12.26% and the upwards trend was observed: 0% from the previous week (Figure 4)

• The proportional morbidity of AD is 4.78% and the downwards trend was observed: 0.09% from the previous week (Figure 4)

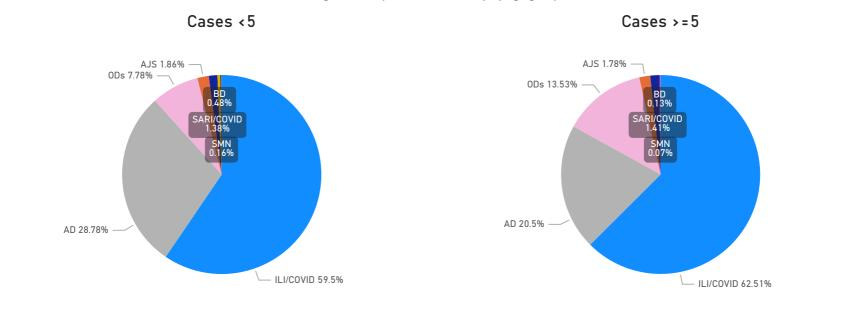
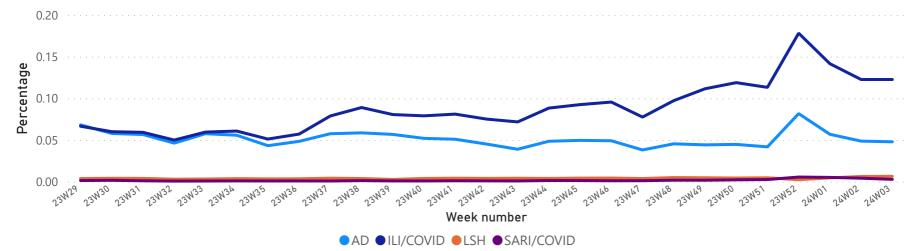


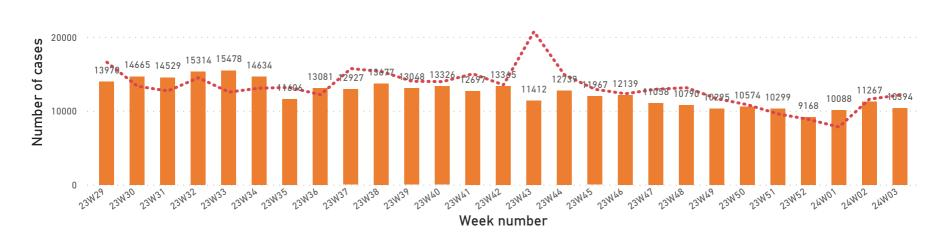
Figure 4: Proportion of Morbidity of top 4 diseases among the total consultation by week



1. Waterborne Diseases

- There was 8 case of acute watery diarrhea (AWD)
- A total of 10,394 AD cases were reported during this week

Figure 5: Number of acute diarrhea by week



Cases Threshold

2. Vaccine Preventable Diseases

• 1 cases of acute flaccid paralysis (AFP) were reported in this week

• Number of suspected measles in thre reporting week was (19) cases. Most cases were reported from Idleb (15) Deir-ez-Zor (2) Homs (1) Hama (1).

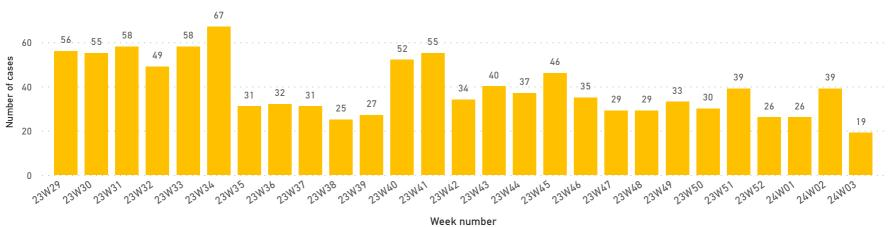


Figure 6: Suspected measles cases by week

3. Respiratory Diseases

• In total, 26,637 ILI cases were reported during week.

• In total, 608 SARI cases were reported, and the trend is shown in (Figure 7). Most of the cases were reported from AI-Hasakeh (141) Hama (116) Deir-ez-Zor (114) Aleppo (50) Tartous (49) Lattakia (45) Damascus (35) Daraa (17) Homs (15) Quneitra (11) Rural Damascus (8) As-Sweida (4) Ar-Raqqa (3)



Figure 7: SARI cases by week

4. Other Diseases

• 4,855 cases were reported as "other diseases" through EWARS. The health conditions with the highest incidents were Leishmaniasis (1,392) Lice (1,208) and Scabis (933)

• During this week, most of suspected leishmaniasis cases were reported from Aleppo (959) Hama (212) Idleb (100)

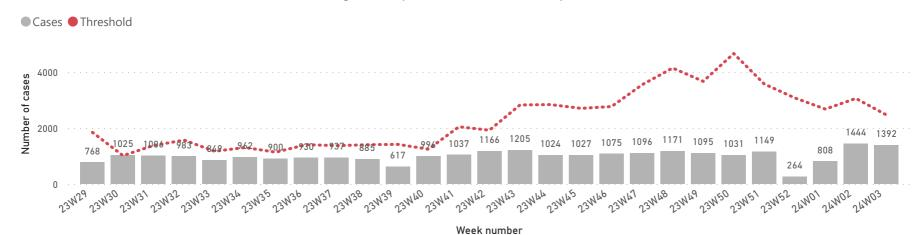


Figure 8: Suspected Leishmaniasis cases by week

Comparison with Previous Week by Health Condition

DiseaseName	23W52	24W01	24W02	24W03	Total
Acute bloody diarrhea	97	127	135	118	477
Acute Diarrhea	9,168	10,088	11,267	10,394	40,917
Acute Flaccid Paralysis	3	4	2	1	10
Acute Watery diarrhea (suspected cholera)	4	5	5	8	22
Brucellosis	93	137	130	125	485
chicken pox	171	199	241	238	849
Influenza Like Illness	20,005	25,114	28,386	26,637	100,142
Leishmaniasis	264	808	1,444	1,392	3,908
Lice	625	886	1,304	1,208	4,023
Measles and Rubella	26	26	39	19	110
Meningitis	47	42	42	45	176
Mumps	43	59	52	46	200
Others	234	221	432	426	1,313
Pertussis	216	239	306	240	1,001
SARI	622	907	962	608	3,099
Scabis	323	574	824	933	2,654
Suspected Hepatitis (Jaundice)	574	749	853	787	2,963
Tuberculosis	4	38	55	47	144
Typhoid Fever	176	174	216	200	766
Total	32,695	40,397	46,695	43,472	163,259

Case Distribution by Age Group, and by Governorate

Week

2024 Week 03 (15 - 21 January 2024)

DiseaseGroup	Aleppo	Al- Hasakeh	Ar-Raqqa	As- Sweida	Damascus	Daraa	Deir-ez- Zor	Hama	Homs	Idleb	Lattakia	Quneitra	Rural Damascus	Tartous	Total
Priority Diseases Suspected Hepatitis (Jaundice)	7,087 66	2,409 6	1,756 334	135 0	1,528 7	871 25	8,338 149	992 24	861 47	7,157 48	2,773 23	361 10	2,642 23	1,707 25	38,617 787
Less than 5 years	10	3	177	0	0	6	93	10	1	14	4	10	4	0	332
5 years or more	56	3	157	0	7	19	56	14	46	34	19	0	19	25	455
SARI	50 11	141 48	3	4	35 0	17 11	114 50	116 72	15 0	0	45 32	11 0	8	49 19	608 247
Less than 5 years	39	93	0	4	35	6	64	44	15	0	13	11	7	30	361
5 years or more Meningitis	0	7	6			3			0	19		0		0	45
Less than 5 years	0	6	4	0	4	3	1	0	0	10	0	0	0	0	28
5 years or more	0	1	2	2	3	0	0	0	0	9	0	0	0	0	17
Measles and Rubella	0 0	0	0	0	0	0	2	1	1 0	15 1	0	0	0	0 0	19 4
Less than 5 years	0	0	0	0	0	0	0	0	1	14	0	0	0	0	
5 years or more Influenza Like Illness	5,820	1,762	968	116	1,181	539	4,788	682	637	4,092	2,242	265	2,188	1,357	26,637
Less than 5 years	1,468	665	479	33	469	213	2,657	471	170	2,058	745	100	675	434	10,637
5 years or more	4,352	1,097	489	83	712	326	2,131	211	467	2,034	1,497	165	1,513	923	16,000
Acute Watery diarrhea (suspected cholera)	0	5	0	0	0	0	0	0	0	3	0	0	0	0	8
Less than 5 years	0	0	0	0	0	0	0	0	0	2	0	0	0	0	1
5 years or more Acute Flaccid Paralysis	0		0			0		0	0	0		0		0	1
Less than 5 years	0	1	0	0	0	0	0	0	0	0	0	0	0	0	1
5 years or more	0	0	0		0	0	0	0	0	0	0	0	0	0	0
Acute Diarrhea	1,151 372	483 306	420 205	13 5	297 156	278 128	3,205 1,863	169 101	161 54	2,980 1,459	463 170	75 28	423 187	276 112	10,394 5,146
Less than 5 years 5 years or more	779	177	205	8	141	150	1,342	68	107	1,521	293	47	236	164	5,248
Acute bloody diarrhea	0	4	25	0		9	79	0	0	0	0	0	0	0	118
Less than 5 years	0	2	7	0	0	4	72	0	0	0	0	0		0	85
5 years or more	0	2	18	0	1	5	7	0	0	0	0	0	0	0	33
Other Diseases Typhoid Fever	<u>1,492</u> 3	<u>670</u>	<u>161</u> 44	12 0		<u>60</u> 4		368 0	107 2	956 86	255 0	33	<u>89</u> 5	15 0	4,855 200
Less than 5 years	0	0	9		0	1	6	0	0	55	0	0	0	0	71
5 years or more	3	0	35	0	0	3	50	0	2	31	0	0	5	0	129
Tuberculosis	15 0	1	0	1 0	2 0	0	0	0	1 0	6	16		5 0	0 0	47
Less than 5 years	15	1	0	1	2	0	0	0	1	5	16		5	0	46
5 years or more Scabis	219	145	30	8		10		61	76	25		4		4	933
Less than 5 years	30	43	18	2	1	3	61	8	7	3	23	2	0	0	201
5 years or more	189	102	12	6	26	7		53	69	22	120	2	15	4	732
Pertussis	0 0	0 0	32 21	0	0	0	151 87	3 0	0 0	54 24	0	0	0	0 0	240 132
Less than 5 years 5 years or more	0	0	11	0	0	0	64	3	0	30	0	U	0	0	108
Others	8		0			26						14		0	426
Less than 5 years	7	117	0	0	0	5	10	2	0	0	4	13	0	0	158
5 years or more	1	190	0	0	0	21		6	8	1	5	1		0	268
Mumps Less than 5 years	0 0	0	1 0	0	0	0	13 4	0 0	0 0	32 2	0	0	0	0 0	46 6
5 years or more	0	0	1	0	0	0	9	0	0	30	0	0		0	40
Lice	265		8	0		4	55	67	5	514	73		27	2	1,208
Less than 5 years	49	64	1		0	0	19	11	0	268	1	1		0	415
5 years or more	216	116	7	0	7	4		56	5	246	72	0	26	2	793
Leishmaniasis Less than 5 years	959 195	25 8	16 7		5 0	0 0	49 22	212 21	7 1	100 46	13 0	0	0	6 0	1,392 300
5 years or more	764	17	9	0	5	0	27	191	6	54	13	0	0	6	1,092
chicken pox	13		6			12	49	4							238
Less than 5 years	4	5	3	0	2	3	18	1	2	35	1	12	1	1	88
5 years or more	9 10	6	3 24	0	11 5	9 4		3 13	4	70 33	0	0	2	2	150 125
Brucellosis Less than 5 years	10	0	1	3 0	5 0	4	1	0	2 0	33 15	0	1		0	125
5 years or more	9	1	23	3	5	4	21	13	2	18	0	1	6	0	106
Total	8,579	3,079	1,917	147	1,587	931	8,916	1,360	968	8,113	3,028	394	2,731	1,722	43,472