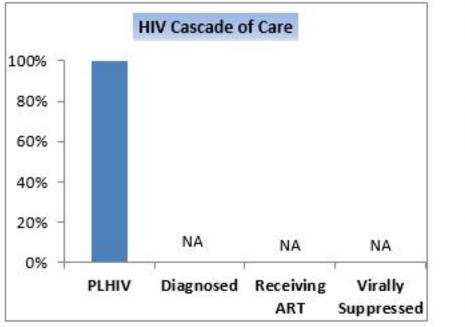
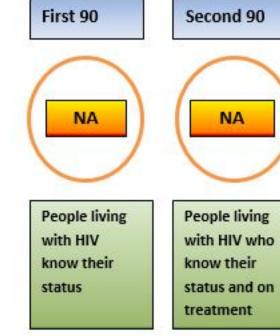
## Sociodemographic data


- Total population (in millions): 9.2
- Life expectancy at birth (years): 77
- Infant mortality rate (per 1,000 live births): 5.9
- GNI per capita, (current international US\$): 40, 480
- Public Health expenditure, total (% of GDP): 2.6
- Human Development Index Value: 0.84

## HIV care cascade and progress towards 90-90-90





# Epidemiological data (2016) HIV estimates and case notification



### Estimated

Reported

HIV prevalence in general population

NA

People living with HIV (PLHIV)

NA

919

New infections

NA

49

DS-related deaths	
A	
930 -	919 60 57 49
920 -	00
920 - 910 -	919 49
920 - 910 - 900 - PLHIV	919 50 49
920 - 910 - 900 - 890 -	919 50 - 40 - 30 - 25
920 - 910 - 900 - 890 - 880 - 873	919 50 - 40 - 30 - 25 20 - New Infections
920 - 910 - 900 - 890 - 880 - 873	919 50 - 40 - 30 - 25 20 - 10 - New Infections
920 - 910 - 900 - 890 - 880 - 873	919 50 - 40 - 30 - 25 20 - New Infections

# HIV in specific populations

Survey data

Size estimate

Routine testing and VCT data

Key populations

No tested

HIV+ cases (%)

Sex Workers (SW)

No facility based and community based HIV surveillance activities are carried out in UAE.

Men having Sex with Men (MSM)

People who inject drugs (PWIDs)

Populations in health settings

Prisoners

57 8.8% TB patients

Pregnant women

35,126

.01%

Blood Donors

34,735

0%

Clients of testing services

Response Policy implementation

Policy CD4 threshold adults and adolescents

Data not available

Recommended initiation threshold children

Data not available

Policy of lifelong ART to pregnant & breastfeeding women

Data not available

### Implementation of lifelong ART to pregnant & breastfeeding women

Data not available

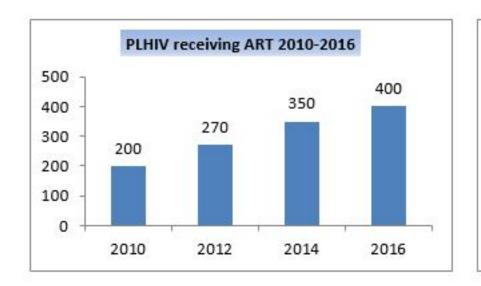
Implementation of national policy on viral load monitoring

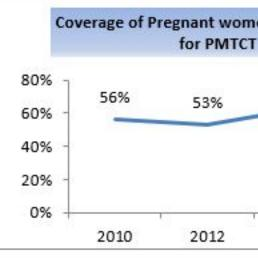
Data not available

## HIV testing coverage in key populations \*

Data not available.

## Antiretroviral therapy and PMTCT coverage





#### **References**

1

(1) <u>http://www.prb.org/pdf16/prb-wpds2016-web-2016.pdf</u>; (2) WHO.EMRO Regional Surveillance Data; (3) UNAIDS/WHO estimates 2016; (4) Global AIDS Monitoring (GAM) 2016.

Friday 17th of May 2024 07:59:05 AM