## **TUNISIA**

Population: 10 327 285

Income group: Middle

Gross national income per capita: \$3 200

INSTITUTIONAL FRAMEWORK		
Lead agency	National Observatory for Information, Training, Documentation and Study on Road Safety	
Funded in national budget	Yes	
National road safety strates	gy Yes	
Measurable targets	Yes	
Funded	Yes	

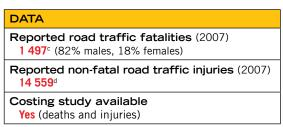
NATIONAL LEGISLATION	
Speed limits set nationally Local authorities can set lower limits Maximum limit urban roads	Yes Yes 50 km/h
Enforcement <sup>a</sup>	0 1 2 3 4 5 6 7 8 9 10
Drink-driving law  BAC limit – general population  BAC limit – young or novice drivers  Random breath testing and/or police chec  Road traffic deaths involving alcohol	Yes 0.05 g/dl 0.05 g/dl kpoints Yes 1% <sup>b</sup>
Enforcement <sup>a</sup>	0 1 2 3 4 5 6 7 8 9 10
Motorcycle helmet law Applies to all riders Helmet standards mandated Helmet wearing rate Enforcement	Yes Yes Yes
Seat-belt law	0 1 2 3 4 <b>(5)</b> 6 7 8 9 10 Yes
Applies to all occupants Seat-belt wearing rate Enforcement <sup>a</sup>	No — 0 1 <b>(2</b> ) 3 4 5 6 7 8 9 10
Child restraints law Enforcement <sup>a</sup>	No n/a

Enforcement score represents consensus based on professional opinion of respondents, on a scale of 0 to 10 where 0 is not effective and 10 is highly effective.
 2007, Ministry of Interior and Local Development.

VEHICLE STANDARDS	
No car manufacturers	
ROAD SAFETY AUDITS	
Formal audits required for major new road construction projects Regular audits of existing road infrastructure	No Yes
PROMOTING ALTERNATIVE TRANSPORT	
National policies to promote walking or cycling National policies to promote public transportation	No Yes

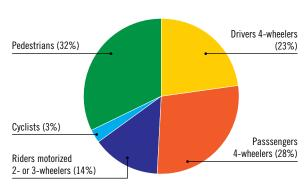
POST-CRASH CARE	
Formal, publicly available pre-hospital care system	Yes
National universal access number	Yes

## Data not available. n/a Data not required/not applicable.



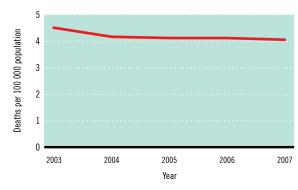
<sup>&</sup>lt;sup>c</sup> Police data, defined as died within 30 days of the crash. d Lead Agency and Police data.

## DEATHS BY ROAD USER CATEGORY



Source: 2007, Ministry of Interior and Local Development

## TRENDS IN ROAD TRAFFIC DEATHS



Source: "Statitiscs of Road Accidents", Ministry of Interior and Local Development

REGISTERED VEHICLES	
1 244 918 total (2007) Motorcars Motorized 2- and 3-wheelers Minibuses, vans, etc. (seating <20) Trucks Buses Non-motorized vehicles	62% 1% 24% 4% 1%
Other	1%

Data cleared by the Ministry of Public Health.