
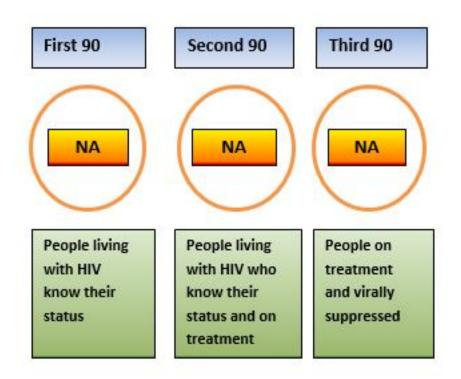
## Sociodemographic data

- Total population (in millions): 9.2
- Life expectancy at birth (years): 77
- Infant mortality rate (per 1,000 live births): 5.9 -
- GNI per capita, (current international US\$): 40, 480
  - Public Health expenditure, total (% of GDP): 2.6
    - Human Development Index Value: 0.84 -

HIV care cascade and progress towards 90-90-90





Epidemiological data (2016)

HIV estimates and case notification

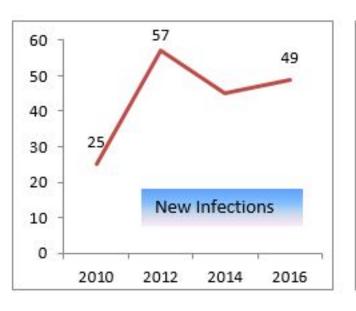
Estimated

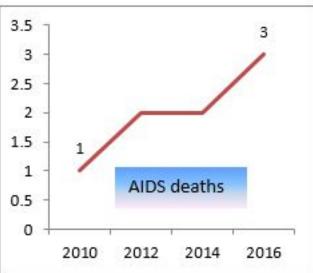
Reported	
• 1	
1	
HIV prevalence in general population	
NA	
People living with HIV (PLHIV)	
NA	
919	
New infections	
NA	
49	

NA

NA

3





HIV in specific populations

Survey data
Size estimate
Routine testing and VCT data
Key populations
No tested
HIV+ cases (%)

Sex Workers (SW)
No facility based and community based HIV surveillance activities are carried out in UAE.
Men having Sex with Men (MSM)

57	
8.8%	
TB patients	
Pregnant women	

35,126
.01%
Blood Donors
34,735
0%
Clients of testing services

Response  Policy implementation
Policy CD4 threshold adults and adolescents
Data not available
Recommended initiation threshold children
Data not available
Policy of lifelong ART to pregnant & breastfeeding women
Data not available

Implementation of lifelong ART to pregnant & breastfeeding women

Data not available

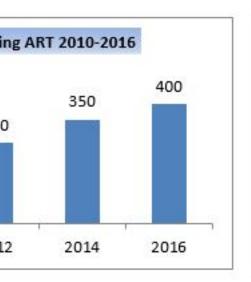
Implementation of national policy on viral load monitoring

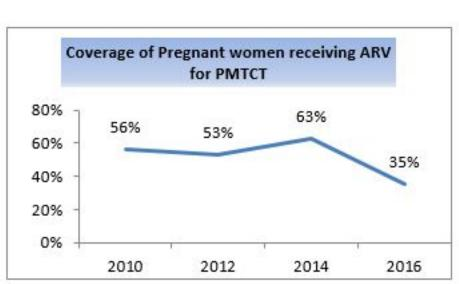
Data not available

HIV testing coverage in key populations \*

Data not available.

Antiretroviral therapy and PMTCT coverage





References

1

; (2) WHO.EMRO Regional Surveillance Data; (3) UNAIDS/WHO estimates 2016; (4) Global AIDS Monitoring <a href="http://www.prb.org/pdf16/prb-wpds2016-web-2016.pdf">http://www.prb.org/pdf16/prb-wpds2016-web-2016.pdf</a> (1) (GAM) 2016.

Monday 28th of April 2025 09:19:42 PM