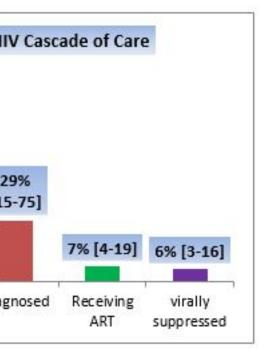
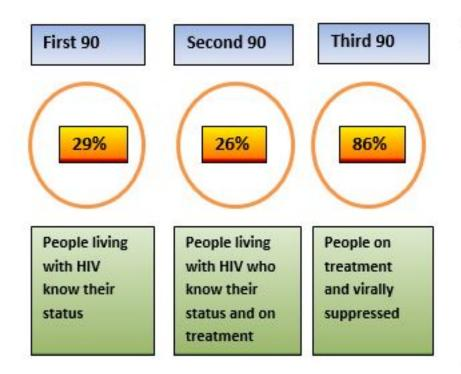
## Sociodemographic data

- Population: 33.4 million; percentage of urban population: 27% -
  - Births per 1000 population: 37
  - Deaths per 1000 population: 8
    - Infant mortality rate: 68 -
  - Human development index rank: 171 (low) -
  - Gross national income (per capita): US\$ 1990 (low income)

HIV care cascade and progress towards 90-90-90





Epidemiological data (2016)

HIV estimates and case notification

Estimated

Reported

HIV prevalence in general population
0.1
NA
NA NA
People Living with HIV (PLHIV)
1 copic Living with Til v (PLTIIV)
7500 [3900 – 19,000]
7500 [5500 – 15,000]
2131
2131
New infections
ivew infections
204
204
AIDS related deaths

**New Infections** <1000 <1000 <1000 <1000 

AIDS deaths < 500 <500 <500 <500 

HIV in specific populations

Survey data

Size estimate
Routine testing and VCT data
Key populations
Prevalence
No tested
HIV+ cases (%)
Sex workers (SW)
12.9

	NA
363 (20	14)
	47
Men having sex with men (MS	M)
	NA
	NA
	NA
	NA
People who inject drugs (PWI	Ds)

		NA
		Prisonars
		Prisoners
		Prisoners

Populations in health settings
TB patients

Pregnant women	
Blood donors	

	Clients of testing services
	Response
	Policy implementation
	Policy CD4 threshold adults and adolescents

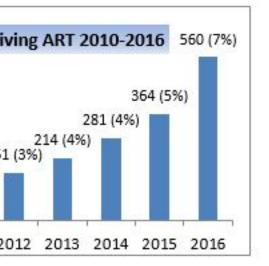
	Unknown
adults and adolescents	Recommended initiation threshold
	Treat all regardless of CD4 count
Γ	Implementation of Treat All adults and adolescents
	Implemented countrywide
	Treatment initiation threshold children
	Treat all regardless of age
Г	
L	Implementation of lifelong ART to pregnant & breastfeeding women
	Data not reported
	Implementation of national policy on viral load monitoring

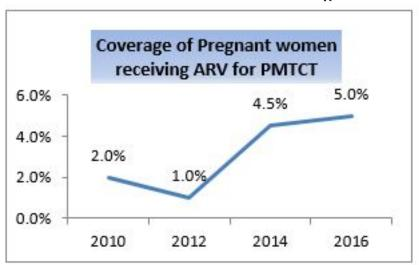
Fully implemented

HIV testing coverage in key populations \*

Data not available

## Antiretroviral therapy and PMTCT coverage





 $_{\textbf{References}} \square$ 

; (2) WHO.EMRO Regional Surveillance Data; (3) UNAIDS/WHO estimates 2016; (4) Global AIDS Monitoring <a href="http://www.prb.org/pdf16/prb-wpds2016-web-2016.pdf">http://www.prb.org/pdf16/prb-wpds2016-web-2016.pdf</a> (1) (GAM) 2016.

\*No of people diagnosed is not reported online but calculated based on the reported PLHIV who are alive over the estimated no of PLHIV.

Monday 28th of April 2025 09:13:42 PM