

540 [<200–1900]


## **Epidemic transition**

Percentage change in new HIV infections since 2010


+121%

Percentage change in AIDS-related deaths since 2010

+123%



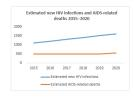
## Elimination of mother-to-child transmission




Data on key populations

| Sex workers                                 |
|---|
| Gay men and other men who have sex with men |
| People who inject drugs                     |
| Estimated size of population                |
| 11 000                                      |
| 10 000                                      |
| 26 000                                      |
| HIV prevalence (%)                          |
| 0.3   |
| 0.5   |
| 4.4   |

| Know their HIV status           |  |
|---------------------------------|--|
| _                               |  |
| _                               |  |
| _                               |  |
|                                 |  |
| Antiretroviral therapy coverage |  |
|                                 |  |
| _                               |  |
| <u>-</u>                        |  |
|                                 |  |
|                                 |  |



HIV cascade of care 2020



Monday 28th of April 2025 03:38:32 PM